# Mathematics sample tasks

Esta publicación recoge las pruebas liberadas de matemáticas en PISA

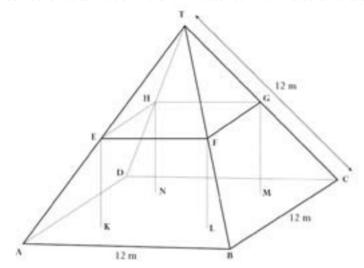
En la Web de la OCDE se puede descargar el informe completo del que se han recogido estas pruebas: Take the Test. Sample Questions from OECD's PISA Assessments

### MATHEMATICS UNIT 1: FARMS

Here you see a photograph of a farmhouse with a roof in the shape of a pyramid.



Below is a student's mathematical model of the farmhouse roof with measurements added.



The attic floor, ABCD in the model, is a square. The beams that support the roof are the edges of a block (rectangular prism) EFGHKLMN. E is the middle of AT, F is the middle of BT, G is the middle of CT and H is the middle of DT. All the edges of the pyramid in the model have length 12 m.

#### **QUESTION 1.1**

Calculate the area of the attic floor ABCD.

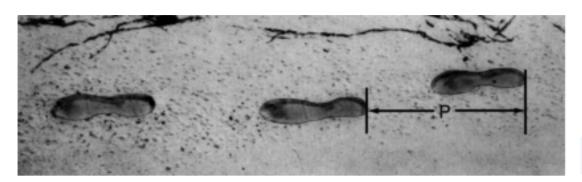
The area of the attic floor ABCD =  $_{m^2}$ 

#### **QUESTION 1.2**

Calculate the length of EF, one of the horizontal edges of the block.

The length of EF = \_\_\_\_\_m

### MATHEMATICS UNIT 2: WALKING



The picture shows the footprints of a man walking. The pacelength P is the distance between the rear of two consecutive footprints.

For men, the formula,  $\frac{-}{p}$  = 140 , gives an approximate relationship between n and P where,

n = number of steps per minute, and

P =pacelength in metres.

#### **QUESTION 2.1**

If the formula applies to Heiko's walking and Heiko takes 70 steps per minute, what is Heiko's pacelength? Show your work.

#### **QUESTION 2.2**

Bernard knows his pacelength is 0.80 metres. The formula applies to Bernard's walking.

Calculate Bernard's walking speed in metres per minute and in kilometres per hour. Show your working out.

### MATHEMATICS UNIT 3: APPLES

A farmer plants apple trees in a square pattern. In order to protect the apple trees against the wind he plants conifer trees all around the orchard.

Here you see a diagram of this situation where you can see the pattern of apple trees and conifer trees for any number (n) of rows of apple trees:

- = conifer= apple tree

- n = 3
   x
   x
   x
   x
   x
   x
   x
   x
   x
   x
   x
   x
   x
   x
   x
   x
   x
   x
   x
   x
   x
   x
   x
   x
   x
   x
   x
   x
   x
   x
   x
   x
   x
   x
   x
   x
   x
   x
   x
   x
   x
   x
   x
   x
   x
   x
   x
   x
   x
   x
   x
   x
   x
   x
   x
   x
   x
   x
   x
   x
   x
   x
   x
   x
   x
   x
   x
   x
   x
   x
   x
   x
   x
   x
   x
   x
   x
   x
   x
   x
   x
   x
   x
   x
   x
   x
   x
   x
   x
   x
   x
   x
   x
   x
   x
   x
   x
   x
   x
   x
   x
   x
   x
   x
   x
   x
   x
   x
   x
   x
   x
   x
   x
   x
   x
   x
   x
   x</td
- n = 4
   X
   X
   X
   X
   X
   X
   X
   X
   X
   X
   X
   X
   X
   X
   X
   X
   X
   X
   X
   X
   X
   X
   X
   X
   X
   X
   X
   X
   X
   X
   X
   X
   X
   X
   X
   X
   X
   X
   X
   X
   X
   X
   X
   X
   X
   X
   X
   X
   X
   X
   X
   X
   X
   X
   X
   X
   X
   X
   X
   X
   X
   X
   X
   X
   X
   X
   X
   X
   X
   X
   X
   X
   X
   X
   X
   X
   X
   X
   X
   X
   X
   X
   X
   X
   X
   X
   X
   X
   X
   X
   X
   X
   X
   X
   X
   X
   X
   X
   X
   X
   X
   X
   X
   X
   X
   X
   X
   X
   X
   X
   X
   X
   X
   X
   X
   X
   X
   X</td

### **QUESTION 3.1**

Complete the table:

| ŋ | Number of apple trees | Number of conifer trees |
|---|-----------------------|-------------------------|
| 1 | 1                     | 8                       |
| 2 | 4                     |                         |
| 3 |                       |                         |
| 4 |                       |                         |
| 5 |                       |                         |

#### **QUESTION 3.2**

| There are two formulae you can use to calculate the number of apple trees and the number of | of conifei |
|---|------------|
| trees for the pattern described on the previous page:                                       |            |

Number of apple trees =  $n^2$ 

Number of conifer trees = 8n

where n is the number of rows of apple trees.

| There is a value of $n$ for which the number of apple trees equals the number of conifer trees. Find the value of $n$ and show your method of calculating this. |  |
|---|--|
|   |  |
|   |  |
|   |  |

### **QUESTION 3.3**

| Suppose the farmer wants to make a much larger orchard with many rows of trees. As the farmer          |
|--|
| makes the orchard bigger, which will increase more quickly: the number of apple trees or the number of |
| conifer trees? Explain how you found your answer.  |
|  |


### MATHEMATICS UNIT 4: CUBES

### **QUESTION 4.1**

In this photograph you see six dice, labelled (a) to (f). For all dice there is a rule:

The total number of dots on two opposite faces of each die is always seven.

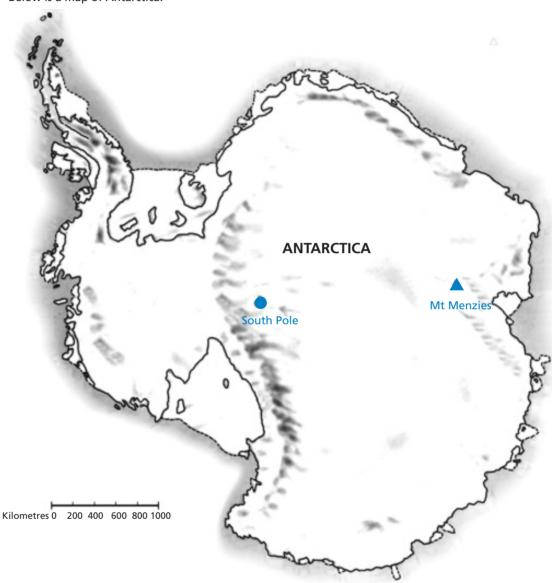
Write in each box the number of dots on the bottom face of the dice corresponding to the photograph.



| (a) | (b) | (c) |
|-----|-----|-----|
|     |     |     |
|     |     |     |
|     |     |     |
| (d) | (e) | (f) |

### MATHEMATICS UNIT 5: CONTINENT AREA

Below is a map of Antarctica.



### **QUESTION 5.1**

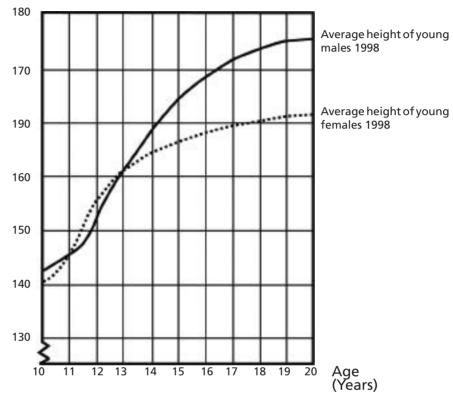
Estimate the area of Antarctica using the map scale.

Show your working out and explain how you made your estimate. (You can draw over the map if it helps you with your estimation)

### Youth grows taller

In 1998 the average height of both young males and young females in the Netherlands is represented in this graph.

Height (cm)



#### **QUESTION 6.1**

Since 1980 the average height of 20-year-old females has increased by 2.3 cm, to 170.6 cm. What was the average height of a 20-year-old female in 1980?

Answer: \_\_\_\_\_ cm

| QUESTION 6. | 2 |
|-------------|---|
|-------------|---|

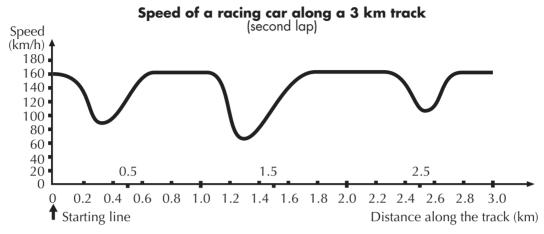
Explain how the graph shows that on average the growth rate for girls slows down after 12 years of age.

### **QUESTION 6.3**

According to this graph, on average, during which period in their life are females taller than males of the same age?

### MATHEMATICS UNIT 7: SPEED OF RACING CAR

This graph shows how the speed of a racing car varies along a flat 3 kilometre track during its second lap.



Note: In memory of Claude Janvier, who died in June 1998. Modified task after his ideas in Janvier, C. (1978): The interpretation of complex graphs – studies and teaching experiments. Accompanying brochure to the Dissertation. University of Nottingham, Shell Centre for Mathematical Education, Item C-2. The pictures of the tracks are taken from Fischer, R. & Malle, G. (1985): Mensch und Mathematik. Bibliographisches Institut: Mannheim-Wien-Zurich, 234-238.

#### QUESTION 7.1

What is the approximate distance from the starting line to the beginning of the longest straight section of the track?

- A. 0.5 km
- B. 1.5 km
- C. 2.3 km
- D. 2.6 km

#### **QUESTION 7.2**

Where was the lowest speed recorded during the second lap?

- A. at the starting line.
- B. at about 0.8 km.
- C. at about 1.3 km.
- D. halfway around the track.

### **QUESTION 7.3**

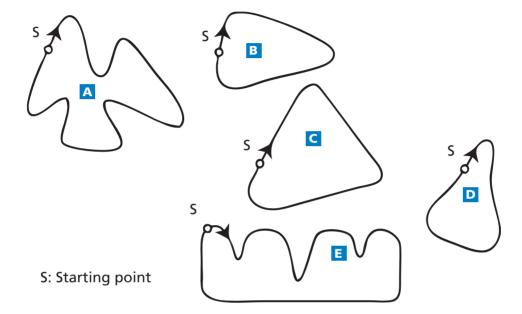
What can you say about the speed of the car between the 2.6 km and 2.8 km marks?

- A. The speed of the car remains constant.
- B. The speed of the car is increasing.
- C. The speed of the car is decreasing.
- D. The speed of the car cannot be determined from the graph.

### **QUESTION 7.4**

Here are pictures of five tracks:

Along which one of these tracks was the car driven to produce the speed graph shown earlier?

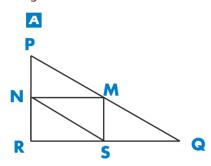


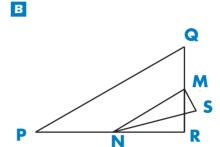
### MATHEMATICS UNIT 8: TRIANGLES

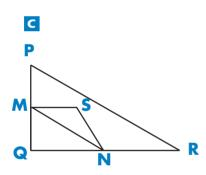
#### **QUESTION 8.1**

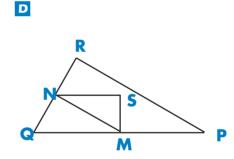
Circle the one figure below that fits the following description.

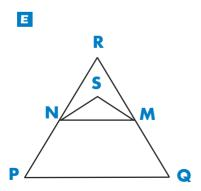
Triangle PQR is a right triangle with right angle at R. The line RQ is less than the line PR. M is the midpoint of the line PQ and N is the midpoint of the line QR. S is a point inside the triangle. The line MN is greater than the line MS.











### MATHEMATICS UNIT 9: ROBBERIES

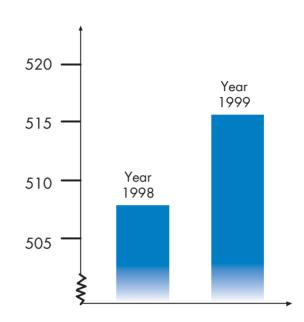
#### **QUESTION 9.1**

A TV reporter showed this graph and said:

"The graph shows that there is a huge increase in the number of robberies from 1998 to 1999."

Number of robberies per

year

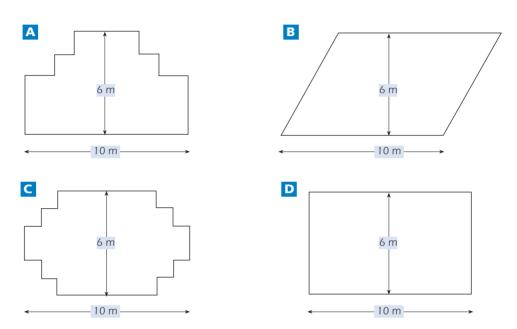


Do you consider the reporter's statement to be a reasonable interpretation of the graph? Give an explanation to support your answer.

### MATHEMATICS UNIT 10: CARPENTER

#### **QUESTION 10.1**

A carpenter has 32 metres of timber and wants to make a border around a garden bed. He is considering the following designs for the garden bed.



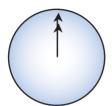
Circle either "Yes" or "No" for each design to indicate whether the garden bed can be made with 32 metres of timber.

| Garden bed design | Using this design, can the garden bed be made with 32 metres of timber? |
|-------------------|---|
| Design A          | Yes / No  |
| Design B          | Yes / No  |
| Design C          | Yes / No  |
| Design D          | Yes / No  |

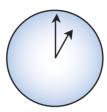
### MATHEMATICS UNIT 11: INTERNET RELAY CHAT

Mark (from Sydney, Australia) and Hans (from Berlin, Germany) often communicate with each other using "chat" on the Internet. They have to log on to the Internet at the same time to be able to chat.

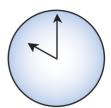
To find a suitable time to chat, Mark looked up a chart of world times and found the following:



Greenwich 12 Midnight



Berlin 1:00 AM



Sydney 10:00 AM

### **QUESTION 11.1**

At 7:00 PM in Sydney, what time is it in Berlin?

Answer:

#### **QUESTION 11.2**

Mark and Hans are not able to chat between 9:00 AM and 4:30 PM their local time, as they have to go to school. Also, from 11:00 PM till 7:00 AM their local time they won't be able to chat because they will be sleeping.

When would be a good time for Mark and Hans to chat? Write the local times in the table.

| Place  | Time |
|--------|------|
| Sydney |      |
| Berlin |      |

### MATHEMATICS UNIT 12: EXCHANGE RATE

Mei-Ling from Singapore was preparing to go to South Africa for 3 months as an exchange student. She needed to change some Singapore dollars (SGD) into South African rand (ZAR).

#### **QUESTION 12.1**

Mei–Ling found out that the exchange rate between Singapore dollars and South African rand was:  $1 \, \text{SGD} = 4.2 \, \text{ZAR}$ 

Mei-Ling changed 3000 Singapore dollars into South African rand at this exchange rate.

How much money in South African rand did Mei-Ling get?

Answer:

#### **QUESTION 12.2**

On returning to Singapore after 3 months, Mei-Ling had 3 900 ZAR left. She changed this back to Singapore dollars, noting that the exchange rate had changed to:

1 SGD = 4.0 ZAR

How much money in Singapore dollars did Mei-Ling get?

Answer: .....

#### **QUESTION 12.3**

During these 3 months the exchange rate had changed from 4.2 to 4.0 ZAR per SGD.

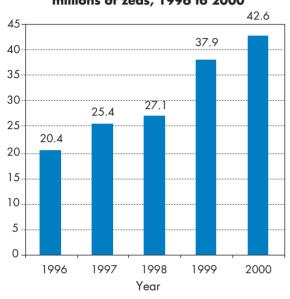
Was it in Mei-Ling's favour that the exchange rate now was 4.0 ZAR instead of 4.2 ZAR, when she changed her South African rand back to Singapore dollars? Give an explanation to support your answer.

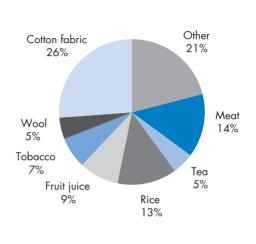
3

The graphics below show information about exports from Zedland, a country that uses zeds as its currency.

### Total annual exports from Zedland in millions of zeds, 1996 to 2000

### Distribution of exports from Zedland in 2000





#### **QUESTION 13.1**

What was the total value (in millions of zeds) of exports from Zedland in 1998?

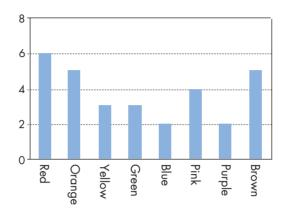
Answer:

#### **QUESTION 13.2**

What was the value of fruit juice exported from Zedland in 2000?

- A. 1.8 million zeds.
- B. 2.3 million zeds.
- C. 2.4 million zeds.
- D. 3.4 million zeds.
- E. 3.8 million zeds.

### MATHEMATICS UNIT 14: COLOURED CANDIES



#### **QUESTION 14.1**

Robert's mother lets him pick one candy from a bag. He can't see the candies. The number of candies of each colour in the bag is shown in the following graph.

What is the probability that Robert will pick a red candy?

A. 10%

B. 20%

C. 25%

D. 50%

### MATHEMATICS UNIT 15: SCIENCE TESTS

### **QUESTION 15.1**

In Mei Lin's school, her science teacher gives tests that are marked out of 100. Mei Lin has an average of 60 marks on her first four Science tests. On the fifth test she got 80 marks.

What is the average of Mei Lin's marks in Science after all five tests?

Average: \_\_\_\_\_

### MATHEMATICS UNIT 16: BOOKSHELVES

#### **QUESTION 16.1**

To complete one set of bookshelves a carpenter needs the following components:

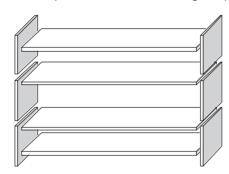
4 long wooden panels,

6 short wooden panels,

12 small clips,

2 large clips and

14 screws.



The carpenter has in stock 26 long wooden panels, 33 short wooden panels, 200 small clips, 20 large clips and 510 screws.

How many sets of bookshelves can the carpenter make?

Answer: .....

### MATHEMATICS UNIT 17: LITTER

#### QUESTION 17.1

For a homework assignment on the environment, students collected information on the decomposition time of several types of litter that people throw away:

| Type of Litter   | Decomposition time |  |
|------------------|--------------------|--|
| Banana peel      | 1–3 years          |  |
| Orange peel      | 1–3 years          |  |
| Cardboard boxes  | 0.5 year           |  |
| Chewing gum      | 20–25 years        |  |
| Newspapers       | A few days         |  |
| Polystyrene cups | Over 100 years     |  |

A student thinks of displaying the results in a bar graph.

Give one reason why a bar graph is unsuitable for displaying these data.

### 3

### MATHEMATICS UNIT 18: EARTHQUAKE

#### **QUESTION 18.1**

A documentary was broadcast about earthquakes and how often earthquakes occur. It included a discussion about the predictability of earthquakes.

A geologist stated: "In the next twenty years, the chance that an earthquake will occur in Zed City is two out of three".

Which of the following best reflects the meaning of the geologist's statement?

- A.  $\frac{2}{3}$  x 20 = 13.3, so between 13 and 14 years from now there will be an earthquake in Zed City.
- B.  $\frac{2}{3}$  is more than  $\frac{1}{2}$ , so you can be sure there will be an earthquake in Zed City at some time during the next 20 years.
- C. The likelihood that there will be an earthquake in Zed City at some time during the next 20 years is higher than the likelihood of no earthquake.
- D. You cannot tell what will happen, because nobody can be sure when an earthquake will occur.

### MATHEMATICS UNIT 19: CHOICES

#### **QUESTION 19.1**

In a pizza restaurant, you can get a basic pizza with two toppings: cheese and tomato. You can also make up your own pizza with **extra** toppings. You can choose from four different extra toppings: olives, ham, mushrooms and salami.

Ross wants to order a pizza with two different extra toppings.

| How many different com | binations can Ross choose from |
|------------------------|--------------------------------|
| Answer:                | combinations.                  |

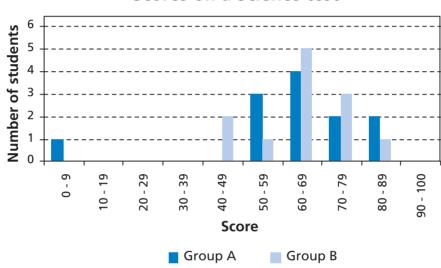
### MATHEMATICS UNIT 20: TEST SCORES

#### **QUESTION 20.1**

The diagram below shows the results on a Science test for two groups, labelled as Group A and Group B.

The mean score for Group A is 62.0 and the mean for Group B is 64.5. Students pass this test when their score is 50 or above.

### Scores on a Science test



Looking at the diagram, the teacher claims that Group B did better than Group A in this test.

The students in Group A don't agree with their teacher. They try to convince the teacher that Group B may not necessarily have done better.

Give one mathematical argument, using the graph, that the students in Group A could use.

### MATHEMATICS UNIT 21: SKATEBOARD

Eric is a great skateboard fan. He visits a shop named SKATERS to check some prices.

At this shop you can buy a complete board. Or you can buy a deck, a set of 4 wheels, a set of 2 trucks and a set of hardware, and assemble your own board.

The prices for the shop's products are:

| Product   | Price in zeds |               |
|---|---------------|---------------|
| Complete skateboard   | 82 or 84      | 4 4           |
| Deck  | 40, 60 or 65  | (CSUPERLIGHT) |
| One set of 4 Wheels   | 14 or 36      | 300           |
| One set of 2 Trucks   | 16            | 4-4           |
| One set of hardware (bearings, rubber pads, bolts and nuts) | 10 or 20      | - E 1111      |

#### **QUESTION 21.1**

Eric wants to assemble his own skateboard. What is the minimum price and the maximum price in this shop for self-assembled skateboards?

- (a) Minimum price: \_\_\_\_zeds.
- (b) Maximum price: zeds.

#### **QUESTION 21.2**

The shop offers three different decks, two different sets of wheels and two different sets of hardware. There is only one choice for a set of trucks.

How many different skateboards can Eric construct?

- A. 6
- B. 8
- C. 10
- D. 12

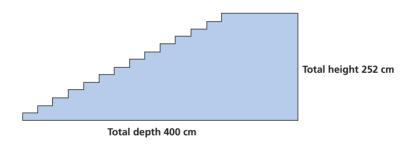
Eric has 120 zeds to spend and wants to buy the most expensive skateboard he can afford. How much money can Eric afford to spend on each of the 4 parts? Put your answer in the table below.

| Part     | Amount (zeds) |
|----------|---------------|
| Deck     |               |
| Wheels   |               |
| Trucks   |               |
| Hardware |               |

### 3

### MATHEMATICS UNIT 22: STAIRCASE

#### **QUESTION 22.1**



The diagram above illustrates a staircase with 14 steps and a total height of 252 cm:

What is the height of each of the 14 steps?

Height: \_\_\_\_cm.

### 3

### MATHEMATICS UNIT 23: NUMBER CUBES

#### **QUESTION 23.1**

On the right, there is a picture of two dice.

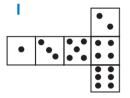
Dice are special number cubes for which the following rule applies:

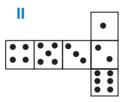
The total number of dots on two opposite faces is always seven.

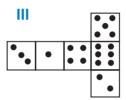
You can make a simple number cube by cutting, folding and gluing cardboard. This can be done in many ways. In the figure below you can see four cuttings that can be used to make cubes, with dots on the sides.

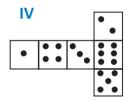


Which of the following shapes can be folded together to form a cube that obeys the rule that the sum of opposite faces is 7? For each shape, circle either "Yes" or "No" in the table below.









| Shape | Obeys the rule that the sum of opposite faces is 7? |
|-------|---|
| 1     | Yes / No  |
| 11    | Yes / No  |
| 111   | Yes / No  |
| IV    | Yes / No  |

### MATHEMATICS UNIT 24: SUPPORT FOR THE PRESIDENT

#### **QUESTION 24.1**

In Zedland, opinion polls were conducted to find out the level of support for the President in the forthcoming election. Four newspaper publishers did separate nationwide polls. The results for the four newspaper polls are shown below:

Newspaper 1: 36.5% (poll conducted on January 6, with a sample of 500 randomly selected citizens with voting rights)

Newspaper 2: 41.0% (poll conducted on January 20, with a sample of 500 randomly selected citizens with voting rights)

Newspaper 3: 39.0% (poll conducted on January 20, with a sample of 1000 randomly selected citizens with voting rights)

Newspaper 4: 44.5% (poll conducted on January 20, with 1000 readers phoning in to vote).

| Which newspaper's result is likely to be the best for predicting the level of support for the President if the election is held on January 25? Give two reasons to support your answer. |
|---|
|   |
|   |
|   |

### MATHEMATICS UNIT 25: THE BEST CAR

A car magazine uses a rating system to evaluate new cars, and gives the award of "The Car of the Year" to the car with the highest total score. Five new cars are being evaluated, and their ratings are shown in the table.

| Car | Safety<br>Features<br>(S) | Fuel<br>Efficiency<br>(F) | External<br>Appearance<br>(E) | Internal<br>Fittings<br>(T) |
|-----|---------------------------|---------------------------|-------------------------------|-----------------------------|
| Ca  | 3                         | 1                         | 2                             | 3                           |
| M2  | 2                         | 2                         | 2                             | 2                           |
| Sp  | 3                         | 1                         | 3                             | 2                           |
| N1  | 1                         | 3                         | 3                             | 3                           |
| KK  | 3                         | 2                         | 3                             | 2                           |

The ratings are interpreted as follows:

3 points = Excellent

2 points = Good

1 point = Fair

#### **QUESTION 25.1**

To calculate the total score for a car, the car magazine uses the following rule, which is a weighted sum of the individual score points:

Total Score =  $(3 \times S) + F + E + T$ 

Calculate the total score for Car "Ca". Write your answer in the space below.

Total score for "Ca":

#### **QUESTION 25.2**

The manufacturer of car "Ca" thought the rule for the total score was unfair.

Write down a rule for calculating the total score so that Car "Ca" will be the winner.

Your rule should include all four of the variables, and you should write down your rule by filling in positive numbers in the four spaces in the equation below.

Total score =  $\dots x S + \dots x F + \dots x E + \dots x T$ .

### MATHEMATICS UNIT 26: STEP PATTERN

#### **QUESTION 26.1**

Robert builds a step pattern using squares. Here are the stages he follows.

| Stage 1 | Stage 2 | Stage 3 |
|---------|---------|---------|
|         |         |         |

As you can see, he uses one square for Stage 1, three squares for Stage 2 and six for Stage 3.

How many squares should he use for the fourth stage?

Answer: \_\_\_\_squares.

### 3

### MATHEMATICS UNIT 27: LICHEN

A result of global warming is that the ice of some glaciers is melting. Twelve years after the ice disappears, tiny plants, called lichen, start to grow on the rocks.

Each lichen grows approximately in the shape of a circle.

The relationship between the diameter of this circle and the age of the lichen can be approximated with the formula:

 $d = 7.0 \times \sqrt{(t - 12)} \quad \text{for } t \ge 12$ 

where d represents the diameter of the lichen in millimetres, and t represents the number of years after the ice has disappeared.

| QUESTION 27.1  |
|--|
| Using the formula, calculate the diameter of the lichen, 16 years after the ice disappeared. |
| Show your calculation.   |
|  |
|  |
|  |
| QUESTION 27.2  |
| Ann measured the diameter of some lichen and found it was 35 millimetres.                    |
| How many years ago did the ice disappear at this spot?                                       |
| Show your calculation.   |
|  |
|  |

### MATHEMATICS UNIT 28: COINS

You are asked to design a new set of coins. All coins will be circular and coloured silver, but of different diameters.



3

Researchers have found out that an ideal coin system meets the following requirements:

- diameters of coins should not be smaller than 15 mm and not be larger than 45 mm.
- given a coin, the diameter of the next coin must be at least 30% larger.
- the minting machinery can only produce coins with diameters of a whole number of millimetres (e.g. 17 mm is allowed, 17.3 mm is not).

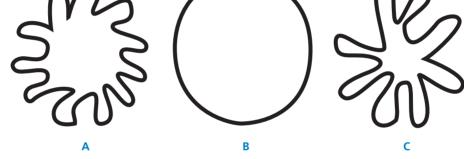
#### **QUESTION 28.1**

You are asked to design a set of coins that satisfy the above requirements.
You should start with a 15 mm coin and your set should contain as many coins as possible. What would be the diameters of the coins in your set?

### MATHEMATICS UNIT 29: PIZZAS

A pizzeria serves two round pizzas of the same thickness in different sizes. The smaller one has a diameter

## of 30 cm and costs 30 zeds. The larger one has a diameter of 40 cm and costs 40 zeds. **QUESTION 29.1** Which pizza is better value for money? Show your reasoning. MATHEMATICS UNIT 30: SHAPES



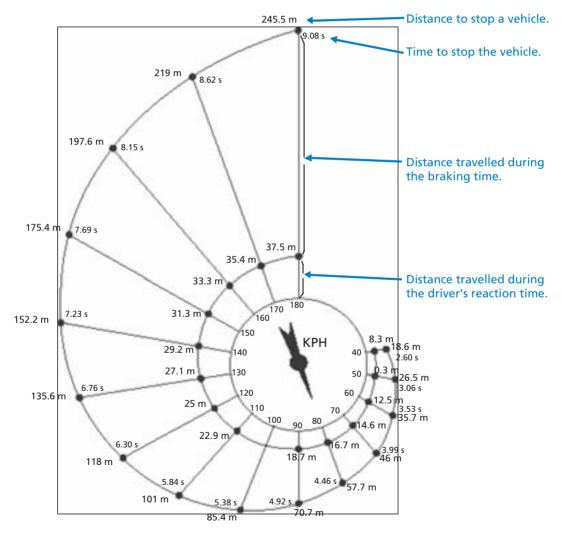
| QUESTION 30.1  |
|--|
| Which of the figures has the largest area? Explain your reasoning. |
|  |
|  |
|  |
|  |
| QUESTION 30.2  |
| Describe a method for estimating the area of figure C.             |
|  |
|  |
|  |
|  |
| QUESTION 30.3  |
| Describe a method for estimating the perimeter of figure C.        |
|  |
|  |

### MATHEMATICS UNIT 31: BRAKING

The approximate distance to stop a moving vehicle is the sum of:

- the distance covered during the time the driver takes to begin to apply the brakes (reaction-time distance)
- the distance travelled while the brakes are applied (braking distance)

The 'snail' diagram below gives the theoretical stopping distance for a vehicle in good braking conditions (a particularly alert driver, brakes and tyres in perfect condition, a dry road with a good surface) and how much the stopping distance depends on speed.



Source: La Prévention Routière, Ministère de l'Education nationale, de la Recherche et de la Technologie, France.

| QUESTION 31.1   |
|---|
| If a vehicle is travelling at 110 kph, what distance does the vehicle travel during the driver's reaction time?   |
|   |
|   |
| QUESTION 31.2   |
| If a vehicle is travelling at 110 kph, what is the total distance travelled before the vehicle stops?   |
| OUESTION 23 2   |
| QUESTION 31.3  If a vehicle is travelling at 110 kph, how long does it take to stop the vehicle completely?   |
|   |
| QUESTION 31.4   |
| If a vehicle is travelling at 110 kph, what is the distance travelled while the brakes are being applied?   |
| QUESTION 31.5   |
| A second driver, travelling in good conditions, stops her vehicle in a total distance of 70.7 metres.  At what speed was the vehicle travelling before the brakes were applied? |
| MATHEMATICS UNIT 32: PATIO  |
| QUESTION 32.1   |
| Nick wants to pave the rectangular patio of his new house. The patio has length 5.25 metres and width 3.00 metres. He needs 81 bricks per square metre.                         |
| Calculate how many bricks Nick needs for the whole patio.   |
|   |
|   |

### MATHEMATICS UNIT 38: DRUG CONCENTRATIONS

#### **QUESTION 33.1**

A woman in hospital receives an injection of penicillin. Her body gradually breaks the penicillin down so that one hour after the injection only 60% of the penicillin will remain active.

This pattern continues: at the end of each hour only 60% of the penicillin that was present at the end of the previous hour remains active.

Suppose the woman is given a dose of 300 milligrams of penicillin at 8 o'clock in the morning.

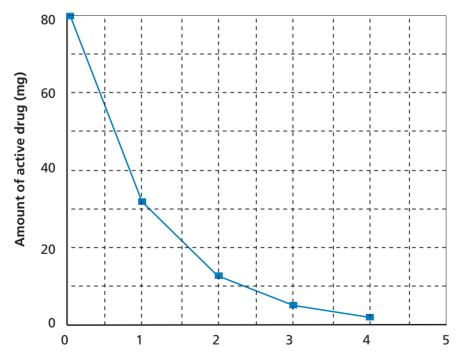
3

Complete this table showing the amount of penicillin that will remain active in the woman's blood at intervals of one hour from 0800 until 1100 hours.

| Time            | 0800 | 0900 | 1000 | 1100 |
|-----------------|------|------|------|------|
| Penicillin (mg) | 300  |      |      |      |

#### **QUESTION 33.2**

Peter has to take 80 mg of a drug to control his blood pressure. The following graph shows the initial amount of the drug, and the amount that remains active in Peter's blood after one, two, three and four days.



Time (days) after taking the drug

How much of the drug remains active at the end of the first day?

- A. 6 mg.
- B. 12 mg.
- C. 26 mg.
- D. 32 mg.

### **QUESTION 33.3**

From the graph for the previous question it can be seen that each day, about the same proportion of the previous day's drug remains active in Peter's blood.

At the end of each day which of the following is the approximate percentage of the previous day's drug that remains active?

- A. 20%.
- B. 30%.
- C. 40%.
- D. 80%.

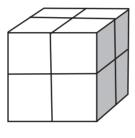
### MATHEMATICS UNIT 34: BUILDING BLOCKS

Susan likes to build blocks from small cubes like the one shown in the following diagram:



**Small cube** 

Susan has lots of small cubes like this one. She uses glue to join cubes together to make other blocks. First, Susan glues eight of the cubes together to make the block shown in Diagram A:



**Diagram A** 

Then Susan makes the solid blocks shown in Diagram B and Diagram C below:

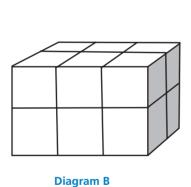


Diagram C

### **QUESTION 34.1**

How many small cubes will Susan need to make the block shown in Diagram B? Answer: \_\_\_\_\_\_cubes.

| ł |   |     |
|---|---|-----|
| H | b |     |
|   |   | ⋖   |
|   | D |     |
|   |   | - 4 |

#### **QUESTION 34.2**

How many small cubes will Susan need to make the solid block shown in Diagram C? Answer: \_\_\_\_\_\_ cubes.

#### **QUESTION 34.3**

Susan realises that she used more small cubes than she really needed to make a block like the one shown in Diagram C. She realises that she could have glued small cubes together to look like Diagram C, but the block could have been hollow on the inside.

What is the minimum number of cubes she needs to make a block that looks like the one shown in Diagram C, but is hollow?

Answer: \_\_\_\_\_cubes.

### **QUESTION 34.4**

Now Susan wants to make a block that looks like a solid block that is 6 small cubes long, 5 small cubes wide and 4 small cubes high. She wants to use the smallest number of cubes possible, by leaving the largest possible hollow space inside the block.

What is the minimum number of cubes Susan will need to make this block?

Answer: cubes.

### MATHEMATICS UNIT 35: REACTION TIME

In a Sprinting event, the 'reaction time' is the time interval between the starter's gun firing and the athlete leaving the starting block. The 'final time' includes both this reaction time, and the running time.

The following table gives the reaction time and the final time of 8 runners in a 100 metre sprint race.



| Lane | Reaction time (sec) | Final time (sec)        |
|------|---------------------|-------------------------|
| 1    | 0.147               | 10.09                   |
| 2    | 0.136               | 9.99                    |
| 3    | 0.197               | 9.87                    |
| 4    | 0.180               | Did not finish the race |
| 5    | 0.210               | 10.17                   |
| 6    | 0.216               | 10.04                   |
| 7    | 0.174               | 10.08                   |
| 8    | 0.193               | 10.13                   |

#### **QUESTION 35.1**

Identify the Gold, Silver and Bronze medallists from this race. Fill in the table below with the medallists' lane number, reaction time and final time.

| Medal  | Lane | Reaction time (secs) | Final time (secs) |
|--------|------|----------------------|-------------------|
| GOLD   |      |                      |                   |
| SILVER |      |                      |                   |
| BRONZE |      |                      |                   |

#### **QUESTION 35.2**

To date, no humans have been able to react to a starter's gun in less than 0.110 second.

If the recorded reaction time for a runner is less than 0.110 second, then a false start is considered to have occurred because the runner must have left before hearing the gun.

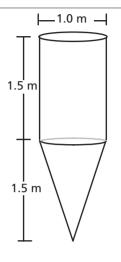
If the Bronze medallist had a faster reaction time, would be have had a chance to win the Silver medal? Give an explanation to support your answer.

# MATHEMATICS UNIT 36: WATER TANK

## **QUESTION 36.1**

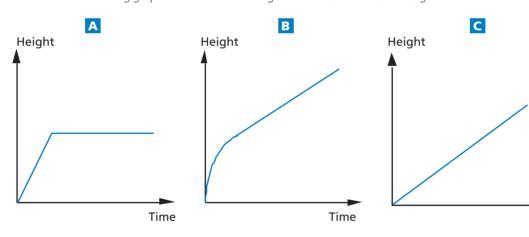
A water tank has shape and dimensions as shown in the diagram.

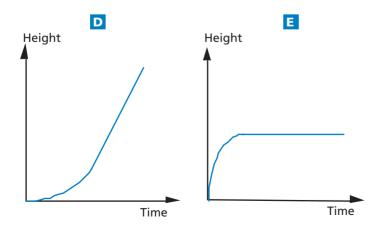
At the beginning the tank is empty. Then it is filled with water at the rate of one litre per second.



Water tank

Which of the following graphs shows how the height of the water surface changes over time?





# MATHEMATICS UNIT 37: SPRING FAIR

#### **QUESTION 37.1**

A game in a booth at a spring fair involves using a spinner first. Then, if the spinner stops on an even number, the player is allowed to pick a marble from a bag. The spinner and the marbles in the bag are represented in the diagram below.





Prizes are given when a black marble is picked. Sue plays the game once.

How likely is it that Sue will win a prize?

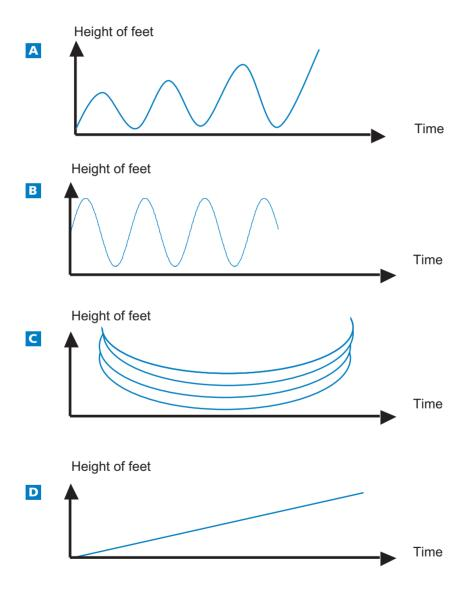
- A. Impossible.
- B. Not very likely.
- C. About 50% likely.
- D. Very likely.
- E. Certain.

# MATHEMATICS UNIT 38: SWING

# **QUESTION 38.1**

Mohammed is sitting on a swing. He starts to swing. He is trying to go as high as possible.

Which diagram best represents the height of his feet above the ground as he swings?



# MATHEMATICS UNIT 39: STUDENT HEIGHTS

#### **QUESTION 39.1**

In a mathematics class one day, the heights of all students were measured. The average height of boys was 160 cm, and the average height of girls was 150 cm. Alena was the tallest – her height was 180 cm. Zdenek was the shortest – his height was 130 cm.

Two students were absent from class that day, but they were in class the next day. Their heights were measured, and the averages were recalculated. Amazingly, the average height of the girls and the average height of the boys did not change.

3

Which of the following conclusions can be drawn from this information? Circle 'Yes' or 'No' for each conclusion.

| Conclusion  | Can this conclusion be drawn? |
|---|-------------------------------|
| Both students are girls.                              | Yes / No                      |
| One of the students is a boy and the other is a girl. | Yes / No                      |
| Both students have the same height.                   | Yes / No                      |
| The average height of all students did not change.    | Yes / No                      |
| Zdenek is still the shortest.                         | Yes / No                      |

# MATHEMATICS UNIT 40: PAYMENTS BY AREA

People living in an apartment building decide to buy the building. They will put their money together in such a way that each will pay an amount that is proportional to the size of their apartment.

For example, a man living in an apartment that occupies one fifth of the floor area of all apartments will pay one fifth of the total price of the building.

#### **QUESTION 40.1**

Circle Correct or Incorrect for each of the following statements.

| Statement  | Correct / Incorrect |
|--|---------------------|
| A person living in the largest apartment will pay more money for each square | Correct / Incorrect |
| metre of his apartment than the person living in the smallest apartment.     | Correct / Incorrect |
| If we know the areas of two apartments and the price of one of them we can   | Correct / Incorrect |
| calculate the price of the second.   | Correct / Incorrect |
| If we know the price of the building and how much each owner will pay, then  | Correct / Incorrect |
| the total area of all apartments can be calculated.                          | Correct / Incorrect |
| If the total price of the building were reduced by 10%, each of the owners   | Correct / Incorrect |
| would pay 10% less.  | Correct / Incorrect |

## **QUESTION 40.2**

| There are three apartments in the building. The largest, apartment 1, has a total area of                      | 95m <sup>2</sup> . |
|--|--------------------|
| Apartments 2 and 3 have areas of 85m <sup>2</sup> and 70m <sup>2</sup> respectively. The selling price for the | e building is      |
| 300 000 zeds   |                    |

| How much should the owner of apartment 2 pay? Show your work. |  |
|---|--|
|   |  |

3

# MATHEMATICS UNIT 41: SHOES FOR KIDS

The following table shows the recommended Zedland shoe sizes corresponding to various foot lengths.

# Conversion table for kids shoe sizes in Zedland



| From    | То      |           |
|---------|---------|-----------|
| (in mm) | (in mm) | Shoe size |
| 107     | 115     | 18        |
| 116     | 122     | 19        |
| 123     | 128     | 20        |
| 129     | 134     | 21        |
| 135     | 139     | 22        |
| 140     | 146     | 23        |
| 147     | 152     | 24        |
| 153     | 159     | 25        |
| 160     | 166     | 26        |
| 167     | 172     | 27        |
| 173     | 179     | 28        |
| 180     | 186     | 29        |
| 187     | 192     | 30        |
| 193     | 199     | 31        |
| 200     | 206     | 32        |
| 207     | 212     | 33        |
| 213     | 219     | 34        |
| 220     | 226     | 35        |

# **QUESTION 41.1**

Marina's feet are 163 mm long. Use the table to determine which Zedland shoe size Marina should try on.

| Λ       |       |  |
|---------|-------|--|
| Answer: | ••••• |  |

# MATHEMATICS UNIT 42: TABLE TENNIS TOURNAMENT



## **QUESTION 42.1**

Teun, Riek, Bep and Dirk have formed a practice group in a table tennis club. Each player wishes to play against each other player once. They have reserved two practice tables for these matches.

Complete the following match schedule; by writing the names of the players playing in each match.

|         | Practice Table 1 | Practice Table 2 |
|---------|------------------|------------------|
| Round 1 | Teun – Riek      | Bep – Dirk       |
| Round 2 |                  |                  |
| Round 3 |                  |                  |

# MATHEMATICS UNIT 43: LIGHTHOUSE

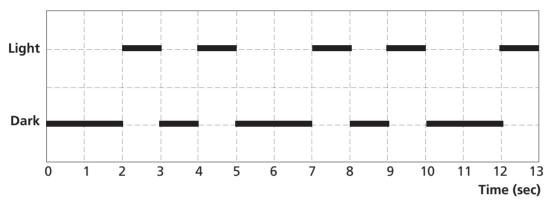
Lighthouses are towers with a light beacon on top. Lighthouses assist sea ships in finding their way at night when they are sailing close to the shore.

A lighthouse beacon sends out light flashes with a regular fixed pattern. Every lighthouse has its own pattern.

In the diagram below you see the pattern of a certain lighthouse. The light flashes alternate with dark periods.



3



It is a regular pattern. After some time the pattern repeats itself. The time taken by one complete cycle of a pattern, before it starts to repeat, is called the *period*. When you find the period of a pattern, it is easy to extend the diagram for the next seconds or minutes or even hours.

# **QUESTION 43.1**

Which of the following could be the period of the pattern of this lighthouse?

- A. 2 seconds.
- B. 3 seconds.
- C. 5 seconds.
- D. 12 seconds.

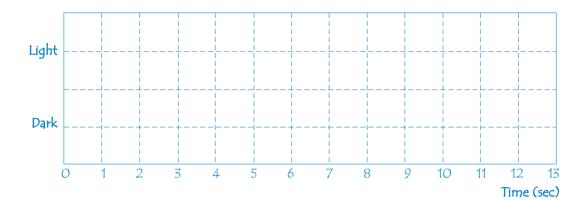
# **QUESTION 43.2**

For how many seconds does the lighthouse send out light flashes in 1 minute?

- A. 4
- B. 12
- C. 20
- D. 24

## **QUESTION 43.3**

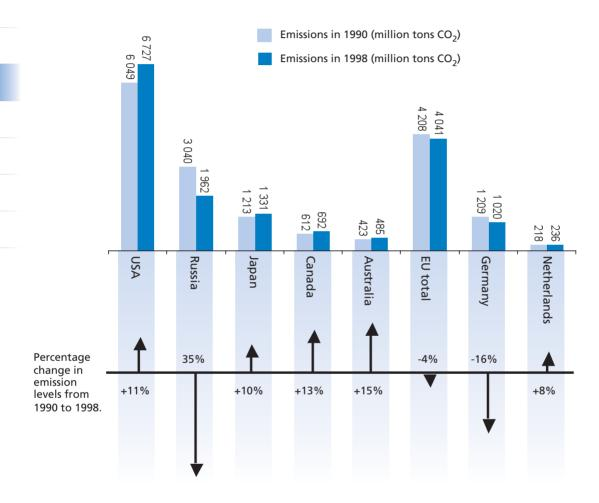
In the diagram below, make a graph of a possible pattern of light flashes of a lighthouse that sends out light flashes for 30 seconds per minute. The period of this pattern must be equal to 6 seconds.



# MATHEMATICS UNIT 44: DECREASING CO, LEVELS

Many scientists fear that the increasing level of CO<sub>2</sub> gas in our atmosphere is causing climate change.


The diagram below shows the  $CO_2$  emission levels in 1990 (the light bars) for several countries (or regions), the emission levels in 1998 (the dark bars), and the percentage change in emission levels between 1990 and 1998 (the arrows with percentages).



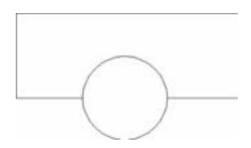
| UESTION 44.1   |      |  |
|--|------|--|
| In the diagram you can read that in the USA, the increase in $CO_2$ emission level from 1990 to 1998 was 11%.  |      |  |
| now the calculation to demonstrate how the 11% is obtained.  |      |  |
|  | •••• |  |
|  | •••• |  |
| RUESTION 44.2  |      |  |
| Nandy analysed the diagram and claimed she discovered a mistake in the percentage change in emiss<br>vels: "The percentage decrease in Germany (16%) is bigger than the percentage decrease in the whol<br>uropean Union (EU total, 4%). This is not possible, since Germany is part of the EU." |      |  |
| o you agree with Mandy when she says this is not possible? Give an explanation to support your name.   |      |  |
|  |      |  |
|  |      |  |
| EUESTION 44.3  |      |  |
| landy and Niels discussed which country (or region) had the largest increase of ${ m CO_2}$ emissions.   |      |  |
| ach came up with a different conclusion based on the diagram.  |      |  |
| ive two possible 'correct' answers to this question, and explain how you can obtain each of these names.   |      |  |
|  | •••• |  |
|  |      |  |
|  | •••• |  |
|  |      |  |

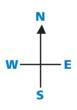
# MATHEMATICS UNIT 45: TWISTED BUILDING

In modern architecture, buildings often have unusual shapes. The picture below shows a computer model of a 'twisted building' and a plan of the ground floor. The compass points show the orientation of the buildina.










The ground floor of the building contains the main entrance and has room for shops. Above the ground floor there are 20 storeys containing apartments.


The plan of each storey is similar to the plan of the ground floor, but each has a slightly different orientation from the storey below. The cylinder contains the elevator shaft and a landing on each floor.

## **QUESTION 45.1**

Estimate the total height of the building, in metres. Explain how you found your answer.

The following pictures are sideviews of the twisted building.





Sideview 1

Sideview 2

# **QUESTION 45.2**

From which direction has Sideview 1 been drawn?

- A. From the North.
- B. From the West.
- C. From the East.
- D. From the South.

## **QUESTION 45.3**

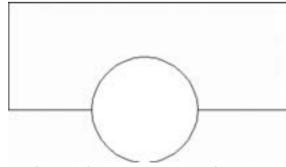
From which direction has Sideview 2 been drawn?

- A. From the North West.
- B. From the North East.
- C. From the South West.
- D. From the South East.

## **QUESTION 45.4**

Each storey containing apartments has a certain 'twist' compared to the ground floor. The top floor (the 20th floor above the ground floor) is at right angles to the ground floor.

The drawing below represents the ground floor.



Draw in this diagram the plan of the 10<sup>th</sup> floor above the ground floor, showing how this floor is situated compared to the ground floor.

# MATHEMATICS UNIT 46: HEARTBEAT

For health reasons people should limit their efforts, for instance during sports, in order not to exceed a certain heartbeat frequency.

For years the relationship between a person's recommended maximum heart rate and the person's age was described by the following formula:

Recommended maximum heart rate = 220 - age

Recent research showed that this formula should be modified slightly. The new formula is as follows:

Recommended maximum heart rate = 208 - (0.7 x age)

# 3

# QUESTION 46.1

A newspaper article stated: "A result of using the new formula instead of the old one is that the recommended maximum number of heartbeats per minute for young people decreases slightly and for old people it increases slightly."

From which age onwards does the recommended maximum heart rate increase as a result of the introduction of the new formula? Show your work.

## **QUESTION 46.2**

The formula recommended maximum heart rate =  $208 - (0.7 \times age)$  is also used to determine when physical training is most effective. Research has shown that physical training is most effective when the heartbeat is at 80% of the recommended maximum heart rate.

Write down a formula for calculating the heart rate for most effective physical training, expressed in terms of age.

# 3

# MATHEMATICS UNIT 47: SPACE FLIGHT

Space station Mir remained in orbit for 15 years and circled Earth some 86 500 times during its time in space.

The longest stay of one cosmonaut in the Mir was around 680 days.

#### **QUESTION 47.1**

Approximately how many times did this cosmonaut fly around Earth?

- A. 110
- B. 1100
- C. 11 000
- D. 110 000

# MATHEMATICS UNIT 48: ROCK CONCERT

#### **QUESTION 48.1**

For a rock concert a rectangular field of size 100 m by 50 m was reserved for the audience. The concert was completely sold out and the field was full with all the fans standing.

Which one of the following is likely to be the best estimate of the total number of people attending the concert?

- A. 2 000
- B. 5 000
- C. 20 000
- D. 50 000
- E. 100 000

# MATHEMATICS UNIT 49: MOVING WALKWAYS

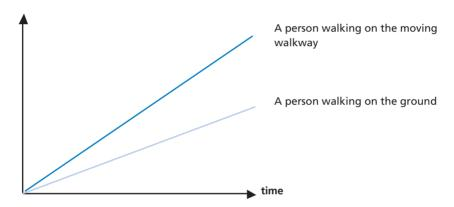
## **QUESTION 49.1**

On the right is a photograph of moving walkways.

The following Distance-Time graph shows a comparison between "walking on the moving walkway" and "walking on the ground next to the moving walkway."



Distance from the start of the moving walkway



Assuming that, in the above graph, the walking pace is about the same for both persons, add a line to the graph that would represent the distance versus time for a person who is standing still on the moving walkway.

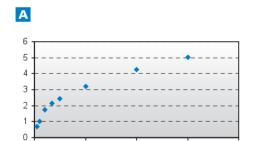
# MATHEMATICS UNIT 50: POSTAL CHARGES

The postal charges in Zedland are based on the weight of the items (to the nearest gram), as shown in the table below:

| Weight (to nearest gram) | Charge    |
|--------------------------|-----------|
| Up to 20 g               | 0.46 zeds |
| 21 g – 50 g              | 0.69 zeds |
| 51 g – 100 g             | 1.02 zeds |
| 101 g – 200 g            | 1.75 zeds |
| 201 g – 350 g            | 2.13 zeds |
| 351 g – 500 g            | 2.44 zeds |
| 501 g – 1000 g           | 3.20 zeds |
| 1001 g – 2000 g          | 4.27 zeds |
| 2001 g – 3000 g          | 5.03 zeds |

## **QUESTION 50.1**

Which one of the following graphs is the best representation of the postal charges in Zedland? (The horizontal axis shows the weight in grams, and the vertical axis shows the charge in zeds.)

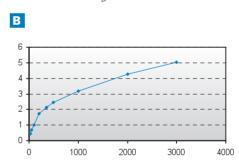


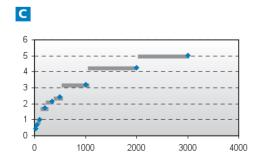
2000

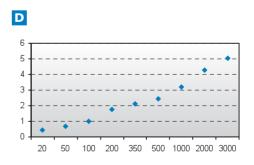
3000

4000

1000







| QUESTION 50.2   |
|---|
| Jan wants to send two items, weighing 40 grams and 80 grams respectively, to a friend.  |
| According to the postal charges in Zedland, decide whether it is cheaper to send the two items as one parcel, or send the items as two separate parcels. Show your calculations of the cost in each case. |
|   |
|   |
|   |

3

# **ANSWERS**

# **FARMS SCORING 1.1**

Full credit: 144 (unit already given)

No credit: Other responses and missing.

Answering this question correctly corresponds to a difficulty of 492 score points on the PISA mathematics scale. Across OECD countries, 61% of students answered correctly. To answer the question correctly students have to draw on skills from the reproduction competency cluster.

#### **FARMS SCORING 1.2**

Full credit: 6 (unit already given)

No credit: Other responses and missing.

Answering this question correctly corresponds to a difficulty of 524 score points on the PISA mathematics scale. Across OECD countries, 55% of students answered correctly. To answer the question correctly students have to draw on skills from the connections competency cluster.

#### **WALKING SCORING 2.1**

#### **Full credit:**

$$70/p = 140$$

0.5 m or 50 cm,  $\frac{1}{2}$  (unit not required)

$$70 = 140 p$$

70/140

$$p = 0.5$$

No credit: Other responses and missing.

Answering this question correctly corresponds to a difficulty of 611 score points on the PISA mathematics scale. Across OECD countries, 34% of students answered correctly. To answer the question correctly students have to draw on skills from the reproduction competency cluster.

#### **WALKING SCORING 2.2**

Full credit: Correct answers (unit not required) for both metres/minute and km/hour:

- $n = 140 \times .80 = 112$ .
- Per minute he walks 112 x .80 metres = 89.6 metres.
- His speed is 89.6 metres per minute.
- So his speed is 5.38 or 5.4 km/hr.

- As long as both correct answers are given (89.6 and 5.4), whether working out is shown or not. Note that errors due to rounding are acceptable. For example, 90 metres per minute and 5.3 km/hr (89 X 60) are acceptable.
  - **8**9.6, 5.4.
  - 90, 5.376 km/h.
  - 89.8, 5376 m/hour.

# Partial credit (2-point):

- Fails to multiply by 0.80 to convert from steps per minute to metres per minute. For example, his speed is 112 metres per minute and 6.72 km/hr.
  - 112, 6.72 km/h.
- The speed in metres per minute correct (89.6 metres per minute) but conversion to kilometres per hour incorrect or missing.
  - 89.6 metres/minute, 8960 km/hr.
  - **8**9.6, 5376.
  - **8**9.6, 53.76.
  - 89.6, 0.087 km/h.
  - 89.6, 1.49 km/h.
- Correct method (explicitly shown) with minor calculation error(s). No answers correct.
  - = n=140 x .8 = 1120; 1120 x 0.8 = 896. He walks 896 m/min, 53.76km/h.
  - $n=140 \times .8 = 116$ ;  $116 \times 0.8 = 92.8$ . 92.8 m/min -> 5.57km/h.
- Only 5.4 km/hr is given, but not 89.6 metres/minute (intermediate calculations not shown).
  - **5.4.**
  - 5.376 km/h.
  - 5376 m/h.

# Partial credit (1-point):

- $-n = 140 \times .80 = 112$ . No further working out is shown or incorrect working out from this point.
  - **1**12
  - n=112, 0.112 km/h.
  - n=112, 1120 km/h.
  - 112 m/min, 504 km/h.

**No credit:** Other responses and missing.

Answering this question correctly corresponds to a difficulty of 708 score points on the PISA mathematics scale. The difficulty of the higher partial credit response corresponds to a difficulty of 659 score points on the mathematics scale. The difficulty of the lower partial credit response corresponds to a difficulty of 600 score points on the mathematics scale. Across OECD countries, 19% of students answered correctly. To answer the question correctly students have to draw on skills from the connections competency cluster.

## **APPLES SCORING 3.1**

Complete the table:

| ŋ | Number of apple trees | Number of conifer trees |
|---|-----------------------|-------------------------|
| 1 | 1                     | 8                       |
| 2 | 4                     | 16                      |
| 3 | 9                     | 24                      |
| 4 | 16                    | 32                      |
| 5 | 25                    | 40                      |

**Full credit:** All 7 entries correct.

**No credit:** Two or more errors.

- Correct entries for n=2,3,4, but BOTH cells for n=5 incorrect.
  - Both '25' and '40' are incorrect; everything else is correct.
- Other responses.
- Missing.

Answering this question correctly corresponds to a difficulty of 548 score points on the PISA mathematics scale. Across OECD countries, 49% of students answered correctly. To answer the question correctly students have to draw on skills from the connections competency cluster.

# **APPLES SCORING 3.2**

**Full credit:** Responses with the correct answer, n=8, such as:

- $n^2 = 8n$ ,  $n^2 8n = 0$ , n(n 8) = 0, n = 0 & n = 8, so n = 8.
- $n^2 = 8^2 = 64$ ,  $8n = 8 \cdot 8 = 64$ .
- $n^2 = 8n$ . This gives n=8.
- $8 \times 8 = 64, n=8$
- n = 8.
- $8 \times 8 = 8^2$ .
- Responses including both the answers n=8 AND n=0.

#### No credit:

- Other responses, including just the response n=0.
  - $n^2 = 8n$  (a repeat of the statement from the question).
  - $n^2 = 8$
  - n=0. You can't have the same number, because for every apple tree, there are 8 conifer trees.
- Missing.

Answering this question correctly corresponds to a difficulty of 655 score points on the PISA mathematics scale. Across OECD countries, 25% of students answered correctly. To answer the question correctly students have to draw on skills from the connections competency cluster.

# **APPLES SCORING 3.3**

**Full credit:** Correct response (apple trees) accompanied by a valid explanation. For example:

- Apple trees = n X n and conifer trees = 8 X n both formulas have a factor n, but apple trees have another n which will get larger where the factor 8 stays the same. The number of apple trees increases more quickly.
- The number of apple trees increases faster because that number is being squared instead of multiplied by 8.
- Number of apple trees is quadratic. Number of conifer trees is linear. So apple trees will increase faster.
- Response uses graph to demonstrate that n<sup>2</sup> exceeds 8n after n=8.

**Partial credit:** Correct response (apple trees) based on specific examples or based on extending the table.

- The number of apple trees will increase more quickly because, if we use the table (previous page), we find that the no. of apple trees increases faster than the no. of conifer trees. This happens especially after the no. of apple trees and the number of conifer trees are equivalent.
- The table shows that the number of apple trees increases faster.

#### OR

Correct response (apple trees) with SOME evidence that the relationship between n<sup>2</sup> and 8n is understood, but not very clearly expressed.

- Apple trees after n > 8.
- After 8 rows, the number of apple trees will increase more quickly than conifer trees.
- Conifer trees until you get to 8 rows, then there will be more apple trees.

# No credit:

- Correct response (apple trees) with no, insufficient or wrong explanation.
  - Apple trees.

- Apple trees because they are populating the inside which is bigger than just the perimeter.
- Apples trees because they are surrounded by conifer trees.
- Other responses.
  - Conifer trees.
  - Conifer trees because for every additional row of apple trees, you need lots of conifer trees.
  - Conifer trees. Because for every apple tree there are 8 conifer trees.
  - I don't know.
- Missing.

Answering this question correctly corresponds to a difficulty of 723 score points on the PISA mathematics scale. Giving a partially correct answer corresponds to a difficulty of 672 score points on the mathematics scale. Across OECD countries, 13% of students answered correctly. To answer the question correctly students have to draw on skills from the reflection competency cluster.

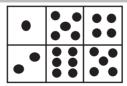
#### **CUBES SCORING 4.1**

**Full credit:** Top row (1 5 4) Bottom Row (2 6 5). Equivalent answer shown as dice faces is also acceptable.

| 1 | 5 | 4 |
|---|---|---|
| 2 | 6 | 5 |

**No credit:** Other responses and missing.

Answering this question correctly corresponds to a difficulty of 516 score points on the PISA mathematics scale. Across OECD countries, 58% of students answered correctly. To answer the question correctly students have to draw on skills from the reproduction competency cluster.



## **CONTINENT AREA SCORING 5.1**

Full credit: Responses using the correct method AND getting the correct answer.

- Estimated by drawing a square or rectangle between 12 000 000 sq kms and 18 000 000 sq kms (units not required).
- Estimated by drawing a circle between 12 000 000 sq kms and 18 000 000 sq kms.
- Estimated by adding areas of several regular geometric figures between 12 000 000 and 18 000 000 sq kms.
- Estimated by other correct method between 12 000 000 sq kms and 18 000 000 sq kms.
- Correct answer (between 12 000 000 sq kms and 18 000 000 sq kms ) but no working out is shown.

**Partial credit:** Responses using the correct method BUT getting incorrect or incomplete answer.

- Estimated by drawing a square or rectangle correct method but incorrect answer or incomplete answer.
  - Draws a rectangle and multiplies width by length, but the answer is an over estimation or an under estimation (e.g., 18 200 000).
  - Draws a rectangle and multiplies width by length, but the number of zeros are incorrect (e.g., 4000 X 3500 = 140 000).
  - Draws a rectangle and multiplies width by length, but forgets to use the scale to convert to square kilometres (e.g., 12cm X 15cm = 180).
  - Draws a rectangle and states the area is 4000km x 3500km. No further working out.
- Estimated by drawing a circle correct method but incorrect answer or incomplete answer.
- Estimated by adding areas of several regular geometric figures correct method but incorrect answer or incomplete answer.
- Estimated by other correct method but incorrect answer or incomplete answer.

# No credit:

- Calculated the perimeter instead of area.
  - E.g., 16 000 km as the scale of 1000km would go around the map 16 times.
- Other responses.
  - E.g., 16 000 km (no working out is shown, and the answer is incorrect).
- Missing.

Answering this question correctly corresponds to a difficulty of 712 score points on the PISA mathematics scale. Giving a partially correct answer corresponds to a difficulty of 629 score points on the mathematics scale. Across OECD countries, 19% of students answered correctly. To answer the question correctly students have to draw on skills from the connections competency cluster.

## **GROWING UP SCORING 6.1**

Full credit: 168.3 cm (unit already given).

No credit: Other responses and missing.

Answering this question correctly corresponds to a difficulty of 506 score points on the PISA mathematics scale. Across OECD countries, 61% of students answered correctly. To answer the question correctly students have to draw on skills from the reproduction competency cluster.

#### **GROWING UP SCORING 6.2**

**Full credit:** The key here is that the response should refer to the "change" of the gradient of the graph for female. This can be done explicitly or implicitly.

- Refers to the reduced steepness of the curve from 12 years onwards, using daily-life language, not mathematical language.
  - It does no longer go straight up, it straightens out.
  - The curve levels off.
  - It is more flat after 12.
  - The line of the girls starts to even out and the boys line just gets bigger.
  - It straightens out and the boys graph keeps rising.
- Refers to the reduced steepness of the curve from 12 years onwards, using mathematical language.
  - You can see the gradient is less.
  - The rate of change of the graph decreases from 12 years on.
  - [The student computed the angles of the curve with respect to the x-axis before and after 12 years.]

In general, if words like "gradient", "slope", or "rate of change" are used, regard it as using mathematical language.

- Comparing actual growth (comparison can be implicit).
  - From 10 to 12 the growth is about 15 cm, but from 12 to 20 the growth is only about 17 cm.
  - The average growth rate from 10 to 12 is about 7.5 cm per year, but about 2 cm per year from 12 to 20 years.

#### No credit:

- Student indicates that female height drops below male height, but does NOT mention the steepness of the female graph or a comparison of the female growth rate before and after 12 years.
  - The female line drops below the male line.

If the student mentions that the female graph becomes less steep, AS WELL AS the fact that the graph falls below the male graph, then full credit should be given. We are not

looking for a comparison between male and female graphs here, so ignore any reference on such a comparison, and make a judgement based on the rest of the response.

- Other incorrect responses. For example, the response does not refer to the characteristics of the graph, as the question clearly asks about how the GRAPH shows ...
  - Girls mature early.
  - Because females go through puberty before males do and they get their growth spurt earlier.
  - Girls don't grow much after 12. [Gives a statement that girls' growth slows down after 12 years of age, and no reference to the graph is mentioned.]
- Missing.

Answering this question correctly corresponds to a difficulty of 559 score points on the PISA mathematics scale. Across OECD countries, 46% of students answered correctly. To answer the question correctly students have to draw on skills from the connections competency cluster.

#### **GROWING UP SCORING 6.3**

#### **Full credit:**

- Gives the correct interval, from 11-13 years.
  - Between age 11 and 13.
  - From 11 years old to 13 years old, girls are taller than boys on average.
  - **11-13.**
- States that girls are taller than boys when they are 11 and 12 years old. (This answer is correct in daily-life language, because it means the interval from 11 to 13).
  - Girls are taller than boys when they are 11 and 12 years old.
  - 11 and 12 years old.

**Partial credit:** Other subsets of (11, 12, 13), not included in the full credit section.

- 12 to 13.
- **1**2.
- **1**3.
- **1**1.
- 11.2 to 12 .8.

#### No credit:

- Other responses.
  - **1998**
  - Girls are taller than boys when they're older than 13 years.
  - Girls are taller than boys from 10 to 11.
- Missing.

Answering this question correctly corresponds to a difficulty of 529 score points on the PISA mathematics scale. Giving a partially correct answer corresponds to a difficulty of 415 score points on the mathematics scale. Across OECD countries, 69% of students answered correctly. To answer the question correctly students have to draw on skills from the reproduction competency cluster.

# **SPEED OF RACING CAR SCORING 7.1**

Full credit: B. 1.5 km

No credit: Other responses and missing.

Answering this question correctly corresponds to a difficulty of 492 score points on the PISA mathematics scale. Across OECD countries, 67% of students answered correctly. To answer the question correctly students have to draw on skills from the connections competency cluster.

# **SPEED OF RACING CAR SCORING 7.2**

Full credit: C. at about 1.3 km.

**No credit:** Other responses and missing.

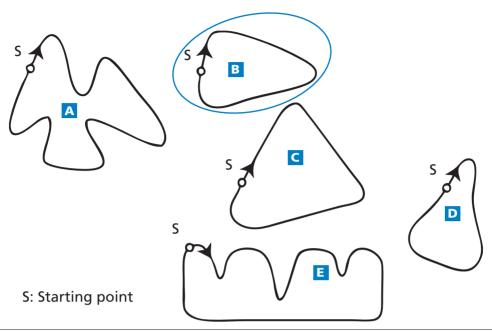
Answering this question correctly corresponds to a difficulty of 403 score points on the PISA mathematics scale. Across OECD countries, 83% of students answered correctly. To answer the question correctly students have to draw on skills from the reproduction competency cluster.

# **SPEED OF RACING CAR SCORING 7.3**

**Full credit:** B. The speed of the car is increasing.

**No credit:** Other responses and missing.

Answering this question correctly corresponds to a difficulty of 413 score points on the PISA mathematics scale. Across OECD countries, 83% of students answered correctly. To answer the question correctly students have to draw on skills from the reproduction competency cluster.



## **SPEED OF RACING CAR SCORING 7.4**

Full credit: B

**No credit:** Other responses and missing.

Answering this question correctly corresponds to a difficulty of 655 score points on the PISA mathematics scale. Across OECD countries, 28% of students answered correctly. To answer the question correctly students have to draw on skills from the connections competency cluster.

## **TRIANGLES SCORING 8.1**

Full credit: Answer D.

**No credit:** Other responses and missing.

Answering this question correctly corresponds to a difficulty of 537 score points on the PISA mathematics scale. Across OECD countries, 58% of students answered correctly. To answer the question correctly students have to draw on skills from the reproduction competency cluster.

#### **ROBBERIES SCORING 9.1**

#### **Full credit:**

- No, not reasonable. Focuses on the fact that only a **small part** of the graph is shown.
  - Not reasonable. The entire graph should be displayed.
  - I don't think it is a reasonable interpretation of the graph because if they were to show the whole graph you would see that there is only a slight increase in robberies.

- No, because he has used the top bit of the graph and if you looked at the whole graph from 0 – 520, it wouldn't have risen so much.
- No, because the graph makes it look like there's been a big increase but you look at the numbers and there's not much of an increase.
- No, not reasonable. Contains correct arguments in terms of ratio or percentage increase.
  - No, not reasonable. 10 is not a huge increase compared to a total of 500.
  - No, not reasonable. According to the percentage, the increase is only about 2%.
  - No. 8 more robberies is 1.5% increase. Not much in my opinion!
  - No, only 8 or 9 more for this year. Compared to 507, it is not a large number.
- Trend data is required before a judgement can be made.
  - We can't tell whether the increase is huge or not. If in 1997, the number of robberies is the same as in 1998, then we could say there is a huge increase in 1999.
  - There is no way of knowing what "huge" is because you need at least two changes to think one huge and one small.

#### Partial credit:

*Note*: As the scale on the graph is not that clear, accept between 5 and 15 for the increase of the exact number of robberies.

- No, not reasonable, but explanation lacks detail.
  - Focuses ONLY on an increase given by the exact number of robberies, but does not compare with the total.
  - Not reasonable. It increased by about 10 robberies. The word "huge" does not explain the reality of the increased number of robberies. The increase was only about 10 and I wouldn't call that "huge".
  - From 508 to 515 is not a large increase.
  - No, because 8 or 9 is not a large amount.
  - Sort of. From 507 to 515 is an increase, but not huge.
- No, not reasonable, with correct method but with minor computational errors.
  - Correct method and conclusion but the percentage calculated is 0.03%.

#### No credit:

- No, with no, insufficient or incorrect explanation.
  - No, I don't agree.
  - The reporter should not have used the word "huge".
  - No, it's not reasonable. Reporters always like to exaggerate.

- Yes, focuses on the appearance of the graph and mentions that the number of robberies doubled.
  - Yes, the graph doubles its height.
  - Yes, the number of robberies has almost doubled.
- Yes, with no explanation or other explanations than above.
- Other responses.
- Missing.

Answering this question correctly corresponds to a difficulty of 710 score points on the PISA mathematics scale. Giving a partially correctly answer corresponds to a difficulty of 609 score points on the mathematics scale. Across OECD countries, 26% of students answered correctly. To answer the question correctly students have to draw on skills from the connections competency cluster.

#### **CARPENTER SCORING 10.1**

Full credit: All four correct: Yes, No, Yes, Yes in that order.

No credit: Two or fewer correct and missing.

Answering this question correctly corresponds to a difficulty of 700 score points on the PISA mathematics scale. Across OECD countries, 20% of students answered correctly. To answer the question correctly students have to draw on skills from the connections competency cluster.

#### **INTERNET RELAY CHAT SCORING 11.1**

Full credit: 10 AM or 10:00.

**No credit:** Other responses and missing.

Answering this question correctly corresponds to a difficulty of 533 score points on the PISA mathematics scale. Across OECD countries, 54% of students answered correctly. To answer the question correctly students have to draw on skills from the connections competency cluster.

#### **INTERNET RELAY CHAT SCORING 11.2**

**Full credit:** Any time or interval of time satisfying the 9 hours time difference and taken from one of these intervals:

Sydney: 4:30 PM - 6:00 PM; Berlin: 7:30 AM - 9:00 AM

OR

Sydney: 7:00 AM – 8:00 AM; Berlin: 10:00 PM – 11:00 PM

Sydney 17:00, Berlin 8:00.

*Note*: If an interval is given, the entire interval must satisfy the constraints. Also, if morning (AM) or evening (PM) is not specified, but the times could otherwise be regarded as correct, the response should be given the benefit of the doubt, and counted as correct.

#### No credit:

- Other responses, including one time correct, but corresponding time incorrect.
  - Sydney 8 am, Berlin 10 pm.
- Missing.

Answering this question correctly corresponds to a difficulty of 636 score points on the PISA mathematics scale. Across OECD countries, 29% of students answered correctly. To answer the question correctly students have to draw on skills from the reflection competency cluster.

#### **EXCHANGE RATE SCORING 12.1**

Full credit: 12 600 ZAR (unit not required).

**No credit:** Other responses and missing.

Answering this question correctly corresponds to a difficulty of 406 score points on the PISA mathematics scale. Across OECD countries, 80% of students answered correctly. To answer the question correctly students have to draw on skills from the reproduction competency cluster.

#### **EXCHANGE RATE SCORING 12.2**

Full credit: 975 SGD (unit not required).

No credit: Other responses and missing.

Answering this question correctly corresponds to a difficulty of 439 score points on the PISA mathematics scale. Across OECD countries, 74% of students answered correctly. To answer the question correctly students have to draw on skills from the reproduction competency cluster.

#### **EXCHANGE RATE SCORING 12.3**

**Full credit:** 'Yes', with adequate explanation.

- Yes, by the lower exchange rate (for 1 SGD) Mei-Ling will get more Singapore dollars for her South African rand.
- Yes, 4.2 ZAR for one dollar would have resulted in 929 ZAR. [Note: student wrote ZAR instead of SGD, but clearly the correct calculation and comparison have been carried out and this error can be ignored]
- Yes, because she received 4.2 ZAR for 1 SGD, and now she has to pay only 4.0 ZAR to get 1 SGD.
- Yes, because it is 0.2 ZAR cheaper for every SGD.

- Yes, because when you divide by 4.2 the outcome is smaller than when you divide by 4.
- Yes, it was in her favour because if it didn't go down she would have got about \$50 less.

## No credit:

- 'Yes', with no explanation or with inadequate explanation.
  - Yes, a lower exchange rate is better.
  - Yes it was in Mei-Ling's favour, because if the ZAR goes down, then she will have more money to exchange into SGD.
  - Yes it was in Mei-Ling's favour.
- Other responses and missing.

Answering this question correctly corresponds to a difficulty of 586 score points on the PISA mathematics scale. Across OECD countries, 40% of students answered correctly. To answer the question correctly students have to draw on skills from the reflection competency cluster.

#### **EXPORTS SCORING 13.1**

Full credit: 27.1 million zeds or 27 100 000 zeds or 27.1 (unit not required).

No credit: Other responses and missing.

Answering this question correctly corresponds to a difficulty of 427 score points on the PISA mathematics scale. Across OECD countries, 79% of students answered correctly. To answer the question correctly students have to draw on skills from the reproduction competency cluster.

# **EXPORTS SCORING 13.2**

Full credit: E. 3.8 million zeds.

**No credit:** Other responses and missing.

Answering this question correctly corresponds to a difficulty of 565 score points on the PISA mathematics scale. Across OECD countries, 48% of students answered correctly. To answer the question correctly students have to draw on skills from the connections competency cluster.

# **COLOURED CANDIES SCORING 14.1**

Full credit: B. 20%.

No credit: Other responses and missing.

Answering this question correctly corresponds to a difficulty of 549 score points on the PISA mathematics scale. Across OECD countries, 50% of students answered correctly. To answer the question correctly students have to draw on skills from the reproduction competency cluster.

#### **SCIENCE TESTS SCORING 15.1**

Full credit: 64.

No credit: Other responses and missing.

Answering this question correctly corresponds to a difficulty of 556 score points on the PISA mathematics scale. Across OECD countries, 47% of students answered correctly. To answer the question correctly students have to draw on skills from the reproduction competency cluster.

#### **BOOKSHELVES SCORING 16.1**

Full credit: 5.

No credit: Other responses and missing.

Answering this question correctly corresponds to a difficulty of 499 score points on the PISA mathematics scale. Across OECD countries, 61% of students answered correctly. To answer the question correctly students have to draw on skills from the connections competency cluster.

## **LITTER SCORING 17.1**

Full credit: Reason focuses on big variance in data.

- The difference in the lengths of the bars of the bar graph would be too big.
- If you make a bar with length 10 centimetres for polystyrene, the one for cardboard boxes would be 0.05 centimetres.

OR

Reason focuses on the variability of the data for some categories.

- The length of the bar for "polystyrene cups" is undetermined.
- You cannot make one bar for 1–3 years or one bar for 20–25 years.

#### No credit:

- Other responses.
  - Because it will not work.
  - A pictogram is better.
  - You cannot verify the info.
  - Because the numbers in the table are only approximations.
- Missing.

Answering this question correctly corresponds to a difficulty of 551 score points on the PISA mathematics scale. Across OECD countries, 52% of students answered correctly. To answer the question correctly students have to draw on skills from the reflection competency cluster.

## **EARTHQUAKE SCORING 18.1**

**Full credit:** C. The likelihood that there will be an earthquake in Zed City at some time during the next 20 years is higher than the likelihood of no earthquake.

No credit: Other responses and missing.

Answering this question correctly corresponds to a difficulty of 557 score points on the PISA mathematics scale. Across OECD countries, 46% of students answered correctly. To answer the question correctly students have to draw on skills from the reflection competency cluster.

## **CHOICES SCORING 19.1**

Full credit: 6.

No credit: Other responses and missing.

Answering this question correctly corresponds to a difficulty of 559 score points on the PISA mathematics scale. Across OECD countries, 49% of students answered correctly. To answer the question correctly students have to draw on skills from the connections competency cluster.

#### **TEST SCORES SCORING 20.1**

**Full credit:** One valid argument is given. Valid arguments could relate to the number of students passing, the disproportionate influence of the outlier, or the number of students with scores in the highest level.

- More students in Group A than in Group B passed the test.
- If you ignore the weakest Group A student, the students in Group A do better than those in Group B.
- More Group A students than Group B students scored 80 or over.

#### No credit:

- Other responses, including responses with no mathematical reasons, or wrong mathematical reasons, or responses that simply describe differences but are not valid arguments that Group B may not have done better.
  - Group A students are normally better than Group B students in science. This test result is just a coincidence.
  - Because the difference between the highest and lowest scores is smaller for Group B than for Group A.
  - Group A has better score results in the 80-89 range and the 50-59 range.
  - Group A has a larger inter-quartile range than Group B.

## - Missing.

Answering this question correctly corresponds to a difficulty of 620 score points on the PISA mathematics scale. Across OECD countries, 32% of students answered correctly. To answer the question correctly students have to draw on skills from the connections competency cluster.

#### **SKATEBOARD SCORING 21.1**

Full credit: Both the minimum (80) and the maximum (137) correct.

**Partial credit:** Only the minimum (80) correct or only the maximum (137) correct.

**No credit:** Other responses and missing.

Answering this question correctly corresponds to a difficulty of 496 score points on the PISA mathematics scale. Giving a partially correct answer corresponds to a difficulty of 464 score points on the mathematics scale. Across OECD countries, 72% of students answered correctly. To answer the question correctly students have to draw on skills from the reproduction competency cluster.

#### **SKATEBOARD SCORING 21.2**

Full credit: D. 12.

**No credit:** Other responses and missing.

Answering this question correctly corresponds to a difficulty of 570 score points on the PISA mathematics scale. Across OECD countries, 46% of students answered correctly. To answer the question correctly students have to draw on skills from the reproduction competency cluster.

#### **SKATEBOARD SCORING 21.3**

Full credit: 65 zeds on a deck, 14 on wheels, 16 on trucks and 20 on hardware.

**No credit:** Other responses and missing.

Answering this question correctly corresponds to a difficulty of 554 score points on the PISA mathematics scale. Across OECD countries, 50% of students answered correctly. To answer the question correctly students have to draw on skills from the connections competency cluster.

#### **STAIRCASE SCORING 22.1**

Full credit: 18.

No credit: Other responses and missing.

Answering this question correctly corresponds to a difficulty of 421 score points on the PISA mathematics scale. Across OECD countries, 78% of students answered correctly. To answer the question correctly students have to draw on skills from the reproduction competency cluster.

## **NUMBER CUBES SCORING 23.1**

Full credit: No, Yes, Yes, No, in that order.

No credit: Other responses and missing.

Answering this question correctly corresponds to a difficulty of 503 score points on the PISA mathematics scale. Across OECD countries, 63% of students answered correctly. To answer the question correctly students have to draw on skills from the connections competency cluster.

#### **SUPPORT FOR THE PRESIDENT SCORING 24.1**

**Full credit:** Newspaper 3. The poll is more recent, with larger sample size, a random selection of the sample, and only voters were asked. (Give at least two reasons). Additional information (including irrelevant or incorrect information) should be ignored.

- Newspaper 3, because they have selected more citizens randomly with voting rights.
- Newspaper 3 because it has asked 1000 people, randomly selected, and the date is closer to the election date so the voters have less time to change their mind.
- Newspaper 3 because they were randomly selected and they had voting rights.
- Newspaper 3 because it surveyed more people closer to the date.
- Newspaper 3 because the 1000 people were randomly selected.

#### No credit:

- Other responses.
  - Newspaper 4. More people means more accurate results, and people phoning in will have considered their vote better.
- Missing.

Answering this question correctly corresponds to a difficulty of 615 score points on the PISA mathematics scale. Across OECD countries, 36% of students answered correctly. To answer the question correctly students have to draw on skills from the connections competency cluster.

#### THE BEST CAR SCORING 25.1

Full credit: 15 points.

No credit: Other responses and missing.

Answering this question correctly corresponds to a difficulty of 447 score points on the PISA mathematics scale. Across OECD countries, 73% of students answered correctly. To answer the question correctly students have to draw on skills from the reproduction competency cluster.

### THE BEST CAR SCORING 25.2

Full credit: Correct rule that will make "Ca" the winner.

No credit: Other responses and missing.

Answering this question correctly corresponds to a difficulty of 657 score points on the PISA mathematics scale. Across OECD countries, 25% of students answered correctly. To answer the question correctly students have to draw on skills from the reflection competency cluster.

### **STEP PATTERN SCORING 26.1**

Full credit: 10.

**No credit:** Other responses and missing.

Answering this question correctly corresponds to a difficulty of 484 score points on the PISA mathematics scale. Across OECD countries, 66% of students answered correctly. To answer the question correctly students have to draw on skills from the reproduction competency cluster.

#### **LICHEN SCORING 27.1**

Full credit: 14mm (units not required). Full credit should be given as long as the correct answer is 14 whether working out is shown or not.

$$d = 7.0 \times \sqrt{16-12}$$
 14mm 14  
 $d = 14$  (Note that here the calculations are all correct, but the unit is wrong. We will assume for now that it is the slip of  $d = 14$  years the pen)

**Partial credit:** Partial responses including:

 $d = 7.0 \times \sqrt{16 - 12}$ 

- Correct substitution of value in the formula but incorrect answer Or missing answer.
- Incomplete answers (eg.  $7\sqrt{4}$ ).

$$d = 7.0 \times \sqrt{16-12}$$
 (wrong answer but correct substitution)  
 $d = 16$   
 $d = 7.0 \times \sqrt{16-12}$  (incomplete answer)  
 $d = 7\sqrt{4}$ 

**No credit:** Other responses and missing.

# **LICHEN SCORING 27.2**

**Full credit:** 37 years (unit not required) whether working out is shown or not.

$$35 = 7 \times \sqrt{t - 12}$$

$$35 \div 7 = 5$$

$$5 = \sqrt{t - 12}$$

$$7 \times 5 = 7 \times \sqrt{25}$$

$$25 = t - 12$$

$$=7 \times \sqrt{25+12}$$

$$t = 37$$

$$=7 \times 37$$

$$t = 37$$

$$35/7 = 5$$

(Strictly incorrect algebraic representation, but we know

$$5^2 = 25$$

what the student is trying to do)

$$25+12=37$$

$$t = 15 d = 12.1$$

(Note that here the answer 37 is embedded

in an equation that is correct)

$$t = 25 d = 25.2$$

$$t = 40 d = 37.0$$

$$t = 35 d = 33.6$$

$$t = 37 d = 35$$

So 37 years after the ice disappeared

$$756 = 35 = 7X\sqrt{37-12} = 7X\sqrt{25} = 7X5 = 35$$

Partial credit: Correct substitution of values in the formula but incorrect answer or missing answer.

36 years or 38 years. (Students may arrive at these answers using the trial and error method)

$$35 = 7.0 \times \sqrt{t - 12}$$

$$35 = 7.0 \times \sqrt{t - 12} \qquad \qquad 35 = 7.0 \times \sqrt{t - 12}$$

$$35 = 7.0 \times \sqrt{t - 12}$$

$$35^2 = 7^2 \times t - 12$$

$$5 = \sqrt{t - 12}$$

$$5 = \sqrt{t - 12}$$

$$49t = 1237$$
  
 $t = 25$ 

$$25 = t^2 - 12^2$$
  
 $t = 13$ 

$$5 = \sqrt{t} - \sqrt{12}$$

$$Too\ hard!$$

No credit: Other responses and missing.

$$35 = 7.0 \times \sqrt{t - 12}$$

$$28 = \sqrt{t-12}$$

$$784 = t - 12$$

$$t = 796$$

### **COINS SCORING 28.1**

 $\bigcirc R$ 

**Full credit:** 15 - 20 - 26 - 34 - 45. It is possible that the response could be presented as actual drawings of the coins of the correct diameters. This should be coded as 1 as well.

**Partial credit:** Gives a set of coins that satisfy the three criteria, but not the set that contains as many coins as possible, eg., 15 - 21 - 29 - 39, or 15 - 30 - 45 OR

The first three diameters correct, the last two incorrect (15 – 20 – 26 - )

The first four diameters correct, the last one incorrect (15 - 20 - 26 - 34 - )

**No credit:** Other responses and missing.

To answer the question correctly students have to draw on skills from the connections competency cluster.

#### **PIZZAS SCORING 29.1**

**Full credit**: Gives general reasoning that the surface area of pizza increases more rapidly than the price of pizza to conclude that the larger pizza is better value.

 The diameter of the pizzas is the same number as their price, but the amount of pizza you get is found using diameter<sup>2</sup>, so you will get more pizza per zeds from the larger one

**Partial credit:** Calculates the area and amount per zed for each pizza to conclude that the larger pizza is better value.

• Area of smaller pizza is  $0.25 \times \pi \times 30 \times 30 = 225\pi$ ; amount per zed is  $23.6 \text{ cm}^2$  area of larger pizza is  $0.25 \times \pi \times 40 \times 40 = 400\pi$ ; amount per zed is  $31.4 \text{ cm}^2$  so larger pizza is better value

### No credit:

- They are the same value for money.
- Other incorrect responses OR
- A correct answer without correct reasoning.
- Missing.

### **SHAPES SCORING 30.1**

**Full credit:** Shape B, supported with plausible reasoning.

- It's the largest area because the others will fit inside it.
- B. It doesn't have indents in it which decreases the area. A and C have gaps.
- B, because it's a full circle, and the others are like circles with bits taken out.
- B, because it has no open areas:



No credit: Shape B, without plausible support.

- B. because it has the largest surface area
- The circle. It's pretty obvious.
- B, because it is bigger.

Other responses and missing.

To answer the question correctly students have to draw on skills from the reproduction competency cluster.

#### **SHAPES SCORING 30.2**

**Full credit:** Reasonable method:

- Draw a grid of squares over the shape and count the squares that are more than half filled by the shape.
- Cut the arms off the shape and rearrange the pieces so that they fill a square then measure the side of the square.
- Build a 3D model based on the shape and fill it with water. Measure the amount
  of water used and the depth of the water in the model. Derive the area from the
  information.
- You could fill the shape with lots of circles, squares and other basic shapes so there is not a gap. Work out the area of all of the shapes and add together.
- Redraw the shape onto graph paper and count all of the squares it takes up.
- Drawing and counting equal size boxes. Smaller boxes = better accuracy (Here the student's description is brief, but we will be lenient about student's writing skills and regard the method offered by the student as correct)
- Make it into a 3D model and filling it with exactly 1cm of water and then measure the volume of water required to fill it up.

# **Partial credit:**

• The student suggests to find the area of the circle and subtract the area of the cut out pieces. However, the student does not mention about how to find out the area of the cut out pieces.

- Add up the area of each individual arm of the shape
- Find the area of B then find the areas of the cut out pieces and subtract them from the main area.
- Minus the shape from the circle
- Add up the area of each individual piece e.g.,
- Use a shape like that and pour a liquid into it.
- Use graph
- Half of the area of shape B
- Figure out how many mm<sup>2</sup> are in one little leg things and times it by 8.

No credit: Other responses and missing.

To answer the question correctly students have to draw on skills from the connections competency cluster.

#### **SHAPES SCORING 30.3**

Full credit: Reasonable method:

- Lay a piece of string over the outline of the shape then measure the length of string used.
- Cut the shape up into short, nearly straight pieces and join them together in a line, then measure the length of the line.
- Measure the length of some of the arms to find an average arm length then multiply by 8 (number of arms) X 2.
- Wool or string!!!
   (Here although the answer is brief, the student did offer a METHOD for measuring the perimeter)
- Cut the side of the shape into sections. Measure each then add them together.
   (Here the student did not explicitly say that each section needs to be approximately straight, but we will give the benefit of the doubt, that is, by offering the METHOD of cutting the shape into pieces, each piece is assumed to be easily measurable)

**No credit:** Other responses and missing.

To answer the question correctly students have to draw on skills from the connections competency cluster.

### **BRAKING SCORING 31.1**

**Full credit:** 22.9 metres (units not required)

**No credit:** Other responses and missing.

### **BRAKING SCORING 31.2**

Full credit: 101 metres (units not required)

No credit: Other responses and missing.

To answer the question correctly students have to draw on skills from the connections competency cluster.

#### **BRAKING SCORING 31.3**

Full credit: 5.84 seconds (units not required)

No credit: Other responses and missing.

To answer the question correctly students have to draw on skills from the connections competency cluster.

# **BRAKING SCORING 31.4**

Full credit: 78.1 metres (units not required)

No credit: Other responses and missing.

To answer the question correctly students have to draw on skills from the connections competency cluster.

# **BRAKING SCORING 31.5**

**Full credit:** 90 kmph (units not necessary)

**No credit:** Other responses and missing.

To answer the question correctly students have to draw on skills from the connections competency cluster.

#### **PATIO SCORING 32.1**

**Full credit:** 1275, 1276 or 1275.75 (unit not required).

• 5.25 X 3 = 15.75 X 81 = 1276

#### Partial credit:

15.75 (units not required)

OR

1215 bricks for 5m X 3m

(This score is used for students who are able to calculate the number of bricks for an integer number of square metres, but not for fractions of square metres. See example response.)

Error in calculating the area, but multiplied by 81 correctly

OR

Rounded off the area and then multiplied by 81 correctly

- 5.25 X 3 = 15.75
- 15.75 X 81 = 9000
- 81 X 15 = 1215; 1215 + 21 = 1236
- 5.25 X 3.0 = 15.75 m2; so 15.75 X 1275.75 = 1376 bricks. (Here the student got the first part right, but the second part wrong. Give credit for the first part and ignore the second part. So score as 1)

No credit: Other responses and missing.

To answer the question correctly students have to draw on skills from the connections competency cluster.

### **DRUG CONCENTRATIONS SCORING 33.1**

Full credit: All three table entries correct.

| Time            | 0800 | 0900 | 1000 | 1100       |
|-----------------|------|------|------|------------|
| Penicillin (mg) | 300  | 180  | 108  | 64.8 or 65 |

**Partial credit:** One or two table entries correct.

**No credit:** Other responses and missing.

To answer the question correctly students have to draw on skills from the connections competency cluster.

#### **DRUG CONCENTRATIONS SCORING 33.2**

Full credit: D. 32mg.

No credit: Other responses and missing.

### **DRUG CONCENTRATIONS SCORING 33.3**

Full credit: C. 40%.

No credit: Other responses and missing.

To answer the question correctly students have to draw on skills from the connections competency cluster.

#### **BUILDING BLOCKS SCORING 34.1**

Full credit: 12 cubes.

No credit: Other responses and missing.

To answer the question correctly students have to draw on skills from the reproduction competency cluster.

#### **BUILDING BLOCKS SCORING 34.2**

Full credit: 27 cubes.

No credit: Other responses and missing.

To answer the question correctly students have to draw on skills from the reproduction competency cluster.

# **BUILDING BLOCKS SCORING 34.3**

Full credit: 26 cubes.

No credit: Other responses and missing.

To answer the question correctly students have to draw on skills from the connections competency cluster.

#### **BUILDING BLOCKS SCORING 34.4**

Full credit: 96 cubes.

**No credit:** Other responses and missing.

### **REACTION TIME SCORING 35.1**

#### **Full credit:**

| Medal  | Lane | Reaction time (secs) | Final time (secs) |
|--------|------|----------------------|-------------------|
| GOLD   | 3    | 0.197                | 9.87              |
| SILVER | 2    | 0.136                | 9.99              |
| BRONZE | 6    | 0.216                | 10.04             |

No credit: Other responses and missing.

To answer the question correctly students have to draw on skills from the reproduction competency cluster.

#### **REACTION TIME SCORING 35.2**

Full credit: Yes, with adequate explanation.

- Yes. If he had a reaction time of 0.05 sec faster, he would have equalled second place.
- Yes, he would have a chance to win the Silver medal if his reaction time was less than or equal to 0.166 sec.
- Yes, with the fastest possible reaction time he would have done a 9.93 which is good enough for silver medal.

**No credit:** Other responses (including yes without adequate explanation) and missing.

To answer the question correctly students have to draw on skills from the connections competency cluster.

#### **WATER TANK SCORING 36.1**

Full credit: B.

**No credit:** Other responses and missing.

To answer the question correctly students have to draw on skills from the connections competency cluster.

### **SPRING FAIR SCORING 37.1**

Full credit: B. Not very likely.

No credit: Other responses and missing.

Full credit: A.

No credit: Other responses and missing.

To answer the question correctly students have to draw on skills from the connections competency cluster.

### STUDENT HEIGHTS SCORING 39.1

Full credit: 'No' for all conclusions.

**No credit:** Other responses and missing.

To answer the question correctly students have to draw on skills from the reflection competency cluster.

### **PAYMENTS BY AREA SCORING 40.1**

Full credit: Incorrect, Correct, Incorrect, Correct, in that order.

No credit: Other responses and missing.

To answer the question correctly students have to draw on skills from the connections competency cluster.

### **PAYMENTS BY AREA SCORING 40.2**

Full credit: 102,000 zeds, with or without the calculation shown, and unit not required.

- Apartment 2: 102 000 zeds.
- $Apt-2: \frac{85}{250} \times 300000 = 102000zeds$
- $\frac{300000}{250}$  = 1200 zeds for each square metre, so Apartment 2 is 102 000.

Partial credit: Correct method, but minor computational error/s.

$$Apt-2: \frac{85}{250} \times 300000 = 10200 \ zeds$$

No credit: Other responses and missing.

To answer the question correctly students have to draw on skills from the connections competency cluster.

180

### **SHOES FOR KIDS SCORING 41.1**

Full credit: 26.

No credit: Other responses and missing.

To answer the question correctly students have to draw on skills from the reproduction competency cluster.

#### **TABLE TENNIS TOURNAMENT SCORING 42.1**

Full credit: Four remaining matches correctly described and distributed over rounds 2 and 3.

• E.g.

|         | Practice Table 1 | Practice Table 2 |
|---------|------------------|------------------|
| Round 1 | Teun – Riek      | Bep – Dirk       |
| Round 2 | Teun – Bep       | Riek – Dirk      |
| Round 3 | Teun – Dirk      | Riek – Bep       |

No credit: Other responses and missing.

To answer the question correctly students have to draw on skills from the reproduction competency cluster.

### **LIGHTHOUSE SCORING 43.1**

Full credit: C. 5 seconds.

**No credit:** Other responses and missing.

To answer the question correctly students have to draw on skills from the connections competency cluster.

#### **LIGHTHOUSE SCORING 43.2**

Full credit: D. 24.

**No credit:** Other responses and missing.

### **LIGHTHOUSE SCORING 43.3**

Full credit: The graph shows a pattern of light and dark with flashes for 3 seconds in every 6 seconds, and with a period of 6 seconds. This can be done in the following ways:

- 1 one-second flash and a two-second flash (and this can be shown in several ways),  $\bigcirc R$
- 1 three-second flash (which can be shown in four different ways).
- If two periods are shown, the pattern must be identical for each period.

Partial credit: The graph shows a pattern of light and dark with flashes for 3 seconds in every 6 seconds, but the period is not 6 seconds. If two periods are shown, the pattern must be identical for each period.

• Three one-second flashes, alternating with 3 one-second dark periods.

**No credit:** Other responses and missing.

To answer the question correctly students have to draw on skills from the reflection competency cluster.

# DECREASING CO, LEVELS SCORING 44.1

**Full credit:** Correct subtraction, and correct calculation of percentage. • 
$$6727 - 6049 = 678$$
,  $\frac{678}{6049} \times 100\% \approx 11\%$ .

Partial credit: Subtraction error and percentage calculation correct, or subtraction correct but dividing by 6727

$$\frac{6049}{6727} \times 100 = 89.9\%$$
 , and 100-89.9=10.1%.

No credit: Other responses, including just 'Yes' or 'No', and missing.

To answer the question correctly students have to draw on skills from the connections competency cluster.

### DECREASING CO<sub>2</sub> LEVELS SCORING 44.2

Full credit: No, with correct argumentation.

• No, other countries from the EU can have increases e.g. the Netherlands so the total decrease in the EU can be smaller than the decrease in Germany.

No credit: Other responses and missing.

# **DECREASING CO, LEVELS SCORING 44.3**

**Full credit:** Response identifies both mathematical approaches (the largest absolute increase and the largest relative increase), and names the USA and Australia.

• USA has the largest increase in millions of tons, and Australia has the largest increase in percentage.

**Partial credit:** Response identifies or refers to both the largest absolute increase and the largest relative increase, but the countries are not identified, or the wrong countries are named.

 Russia had the biggest increase in the amount of CO<sub>2</sub> (1078 tons), but Australia had the biggest percentage increase (15%).

**No credit:** Other responses and missing.

To answer the question correctly students have to draw on skills from the reflection competency cluster.

#### **TWISTED BUILDING SCORING 45.1**

**Full credit:** Accept answers from 50 to 90 metres if a correct explanation is given.

- One floor of the building has a height of about 2.5 meters. There is some extra room between floors. Therefore an estimate is  $21 \times 3 = 63$  metres.
- Allow 4 m for each story, so 20 of these gives 80 m, plus 10 m for the ground floor, so a total of 90 m.

Partial credit: Correct calculation method and explanation, but using 20 stories instead of 21.

• Each apartment could be 3.5 metres high, 20 stories of 3.5 metres gives a total height of 70 m.

#### No credit:

- Other responses, including answer without any explanation, answers with other incorrect number of floors, and answers with unreasonable estimates of the height of each floor (4 m would be the upper limit).
  - Each floor is around 5 m high, so 5 x 21 equals 105 metres.
  - 60 m.
- Missing.

### **TWISTED BUILDING SCORING 45.2**

Full credit: C. From the East.

No credit: Other responses and missing.

To answer the question correctly students have to draw on skills from the connections competency cluster.

### **TWISTED BUILDING SCORING 45.3**

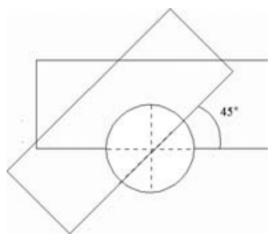
Full credit: D. From the South East.

**No credit:** Other responses and missing.

To answer the question correctly students have to draw on skills from the connections competency cluster.

# **TWISTED BUILDING SCORING 45.4**

**Full credit:** A correct drawing, meaning correct rotation point and anti-clockwise rotation. Accept angles from 40° to 50°.



Partial credit: One of the rotation angle, the rotation point, or the rotation direction incorrect.

No credit: Other responses and missing.

#### **HEARTBEAT SCORING 46.1**

Full credit: Accept 41, or 40.

•  $220 - age = 208 - 0.7 \times age$  results in age = 40, so people above 40 will have a higher recommended maximum heart rate under the new formula.

No credit: Other responses and missing.

To answer the question correctly students have to draw on skills from the connections competency cluster.

#### **HEARTBEAT SCORING 46.2**

**Full credit:** Any formula that is the equivalent of multiplying the formula for recommended maximum heart rate by 80%.

- heart rate =  $166 0.56 \times age$ .
- heart rate =  $166 0.6 \times age$ .
- $h = 166 0.56 \times a$ .
- $h = 166 0.6 \times a$ .
- heart rate =  $(208 0.7 \text{ age}) \times 0.8$ .

**No credit:** Other responses and missing.

To answer the question correctly students have to draw on skills from the connections competency cluster.

#### **SPACE FLIGHT SCORING 47.1**

**Full credit:** C. 11 000.

**No credit:** Other responses and missing.

To answer the question correctly students have to draw on skills from the connections competency cluster.

# **ROCK CONCERT SCORING 48.1**

Full credit: C. 20 000.

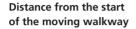
**No credit:** Other responses and missing.

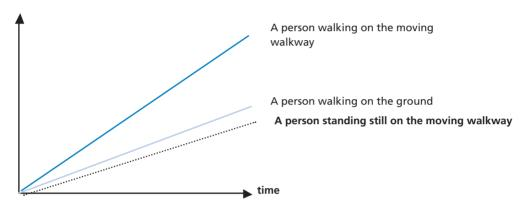
### **MOVING WALKWAYS SCORING 49.1**

**Full credit:** Accept a line below the two lines, but it must be closer to the line of "A person walking on the ground" than to the baseline.

No credit: Other responses and missing.

To answer the question correctly students have to draw on skills from the reflection competency cluster.





### **POSTAL CHARGES SCORING 50.1**

Full credit: C.

**No credit:** Other responses and missing.

To answer the question correctly students have to draw on skills from the connections competency cluster.

#### **POSTAL CHARGES SCORING 50.2**

**Full credit:** It will be cheaper to send the items as two separate parcels. The cost will be 1.71 zeds for two separate parcels, and 1.75 zeds for one single parcel containing both items.

**No credit:** Other responses and missing.